

Testing Timber for Moisture Content

Special Report by the Division of Building Research

Published by: Division of Building Research Commonwealth Scientific and Industrial Research Organization P.O. Box 56 Highett, Vic. 3190 Australia

Available from: Division of Building Research CSIRO P.O. Box 56 Highett, Vic. 3190 Australia

Reproduced with permission.

Reproduction of this microfiche document in any form is subject to the same restrictions as those of the original document.

Testing Timber for Moisture Content

Division of Building Research Special Report Commonwealth Scientific and Industrial Research Organization, Australia Melbourne 1974 This Special Report by the Division of Building Research replaces Trade Circular No. 50 on the methods commonly used for determining the moisture content of timber. New developments in electrodes and methods for measuring moisture content are described and more species have been added to the table of corrected moisture contents to be used with electrical moisture meters. Information on the use of sample boards in drying stacks as a means of checking the progress of drying is dealt with in Trade Circular No. 7.

The reader's attention is directed to the following Australian Standards which contain references to standard methods of testing the moisture content of solid timber, plywood, and particleboard. They are AS 1080, Part 1, (1972), AS O90.1 (1964) and AS O115 (1968) respectively.

Should further information be required on correction data, or on other aspects not covered in this report, inquiries will be welcomed and should be addressed:

The Chief, Division of Building Research, CSIRO, P.O. Box 56, Highett, Vic. 3190.

The Division is situated in Graham Road, Highett, Victoria.



Testing Timber for Moisture Content

The importance of using wood at the correct moisture content should be recognized by woodworkers, particularly by those employed in the joinery and cabinet-making trades where dimensional changes due to changes in moisture content can produce serious defects in the product. When seasoned timber is used for purposes requiring small dimensional tolerances, fairly narrow limits must be placed on its moisture content because wood shrinks or swells with loss or gain of moisture. The ability to make accurate and rapid checks of moisture content, both during drying and immediately before use, will make possible its closer control and result in a better product.

A piece of wood exposed to the atmosphere will eventually reach a moisture content dependent on the temperature and relative humidity of the surrounding air. Both of these factors are governed by climate, but, as daily and seasonal fluctuations occur, the moisture content of correctly dried timber should be the average of the range produced by these fluctuations at the place where the wood is to be used. In this way, gross changes in moisture content are avoided and the remaining small fluctuations may be further reduced by the use of paint, varnish, or other surface treatment.

Oven drying is the most accurate and

reliable method for finding the moisture content of timber unless it contains a high percentage of volatile oils, and it will always be used as a standard of reference. Its disadvantages lie in its time-consuming nature and the necessity for cutting samples.

Electrical moisture meters, depending for their operation on the effect of moisture on the passage of an electric current through the timber, have been developed to meet the need for instantaneous determination of moisture content and to avoid cutting the timber. Despite their limitations, these instruments are of great practical value and are used extensively.

Hygromete are sometimes used to estimate the moisture content of veneer and wood particles. The readings obtained are almost independent of species and of the presence of preservatives in the wood. They do not provide rapid readings, and most types indicate surface moisture content only.

Other methods of moisture content determination either have serious weaknesses or are for laboratory application only. Included in the latter is the solvent distillation method which must be used on timbers containing a high percentage of volatile oils; it is not necessary for most timbers in common use in Australia.

Expression of Moisture Content

Whatever means are adopted for determining the moisture content of timber, it is necessary to have a standard oasis for expressing the results of the tests.

In most countries the standard practice in the timber industry is to express the moisture content of wood as a percentage of the oven-dry weight, that is, the weight of wood substance. However, industries concerned with the chemical utilization of wood express moisture content as a percentage of the total weight of wood and water.

The formula for calculating the moisture content on the basis of percentage of ovendry weight is:

% moisture content =
$$\frac{\text{Weight of moisture}}{\text{Oven-dry weight}} \times 100 =$$

 $\left[\frac{\text{Total weight of wood and moisture}}{\text{Oven-dry weight}} - 1\right] \times 100.$

The formula for calculating the moisture content on the basis of percentage of total weight is:

% moisture content =
$$\frac{\text{Weight of moisture}}{\text{Total weight of wood}} \times 100.$$

and moisture

It should be noted that moisture content expressed as a percentage of oven-dry weight can be greater than 100% because there can be, especially in low-density species, more water than wood substance in a piece of green timber.

If expressed as a percentage of the total weight, the moisture will of course always be less than 100%.

The table below shows why the expression of moisture content as a percentage of the oven-dry weight is the more satisfactory of the two methods. It can be seen from the cable that as a piece of wood dries, the loss of a given weight of water, repeated progressively, represents a uniform loss in percentage moisture content when the oven-dry weight is used as the basis of calculation, but not when the total weight basis is used.

Calculation on the basis of oven-dry weight therefore, gives a much simpler and more direct picture of the progress of drying. This basis will be used throughout the remainder of this report.

Total	Weight of	Weight of	Loss of	Percer	ntage moist	ture conten	t
weight (g)	dry wood substance (g)	moisture (g)	(g)	Oven-dry weight basis	Loss	Total weight basis	Loss
80	40	40		100	·	50	
70	40	30	10	75	25	43	7
60	40	20	10	50	25	33	10
50	40	10	10	25	25	20	13
40	40	0	10	0	25	0	20

Testing by Oven Drying

Determination of moisture content by oven drying involves cutting a small piece of timber, weighing it, drying it in an oven until all the moisture is evaporated, reweighing it, and calculating the percentage moisture content. The following notes explain the equipment required, the details of procedure, and the precautions to be taken.


Equipment

The equipment required is simple, but must be maintained in good working order if accurate results are to be obtained.

• For cutting the sections either a small hand or power saw may be used. It is important that the saw be sharp in order to avoid errors due to heating and partial drying while cutting.

• For weigning the sections a beam balance sensitive to 100 mg is satisfactory, together with a set of non-corrodible weights ranging from 100 g down to 100 mg. Use of the decimal system of weights simplifies calculations, and brass or stainless steel weights are less likely than iron weights to corrode and become inaccurate. If routine tests are to be carried out on many sections, much time can be saved by using a semi-automatic or fully automatic balance which eliminates partially or entirely the handling of weights. Such a balance must read to 100 mg and suitable types having a capacity of 500 g or more are readily available.

• For drying the sections a well-ventilated oven is needed, with shelves of wire mesh or other open material to allow free internal circulation of air, as otherwise the sections




Temperature controlled oven for drying sections.


may not dry thoroughly. The temperature at any point inside the oven should neither exceed 105°C nor fall below 101°C; this degree of uniformity is generally achieved by using a double-shell construction or by the use of a circulating fan inside the oven.

Below 100°C the sections may not be dried completely, and above 105°C they may char.

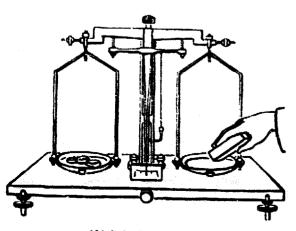
Suitable electrically heated ovens are available, and one with automatic temperature control should be obtained.



Cut a section.



Scrape the section.



Weigh the section.

Procedure

and Precautions

• To obtain an average moisture content of the board or piece to be tested, mark out a section across the full width of the piece and about 15 mm to 20 mm in length along the grain.

The section should be at least 0.5 m from an end and not part of an overhanging end of the board in a drying stack. It is often less wasteful to cut the section from about the middle of the board, leaving two useful lengths instead of wasting 0.5 m or more. When using the type of balance recommended, the section should be sufficiently large to weigh at least 10 g when dry but preferably about 30 g.

• Put an identifying number on the section and the same number on the adjacent material of the board.

• Saw the section off.

• Scrape all loose splinters and sawdust from the section.

If not removed they may fall off during drying and cause error. Sandpapering may be substituted for scraping.

• Weigh the section as soon as it is cut and scraped, and record the weight, together with the identifying number of the section.

It is important that no drying should take place after the section is cut and before it is weighed. Green sections lose moisture rapidly in dry weather. A good rule is: 'Cut one section, weigh one section.' If sections have to be carried any distance to be weighed, they should be placed in a small air-tight container.

• Place the section in an oven for drying.

Be sure to maintain the oven temperature with the limits $101-105^{\circ}C$.

the intervention of the sections will be greater for those cut from green than from partly dry timber, and greater if the oven is full than if it contains only a few sections. For sections of the size indicated, at least 24 hours will probably be necessary.

Do not overcrowd the oven, but leave spaces between the sections.

Do not add fresh sections to the oven if it contains sections almost ready for final weighing.

• After 24 hours, remove the section from

Place section in oven.

the oven, reweigh it, and record the weight.

Sections must be weighed immediately after removal from the oven, as they reabsorb moisture from the air very quickly.

• Replace the section in the oven and reweigh at intervals of 4 hours, until there is no further loss in weight. Record each weighing.

Calculation of Moisture Content

In the procedure outlined, the initial weighing gives the total weight of wood substance and moisture in the section, and the final oven-dry weight is that of wood substance alone. By subtracting the oven-dry weight from the initial weight, the weight of moisture that was in the section when it was cut is obtained. Percentage moisture content is then calculated by the formula:

% moisture content =
$$\frac{\text{Weight of moisture}}{\text{Oven-dry weight}} \times 100 =$$

Total weight of wood
and moisture
Oven-dry weight - 1 × 100.

For example:

If initial weight = 63.7 g, and oven-dry weight = 56.3 g, Then weight of moisture = 7.4 g, and moisture content = $7.4/56.3 \times 100$ = 13% (approx.).

Alternatively, using the second formula,

moisture content = $(63.7/56.3 - 1) \times 100$ = 13% (approx.).

Unless there is refinement of equipment and procedure beyond that suggested in this report the limit of accuracy of the results is about 0.5% to 1% moisture content. For ordinary purposes it is sufficient to know the moisture content to the nearest 1%, and so nothing is gained by calculating to a greater degree of accuracy.

Testing Moisture Distribution

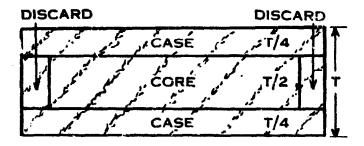
During drying, it is normal for the moisture content of the core of a board or plank to be higher than that of the surface layers. When the board is properly dried, however, the moisture content of the core and of the surface layers — or case — should be approximately the same.

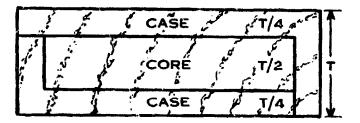
To test the moisture distribution throughout the thickness of a board, the same general procedure as that already described is followed, but the test section is cut in the following manner.

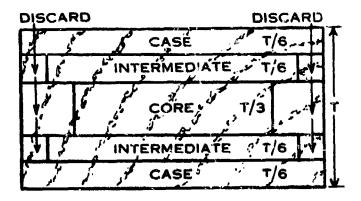
• Cross-cut a section, but make it about 30 mm in length along the grain instead of 15-20 mm as recommended for the normal test.

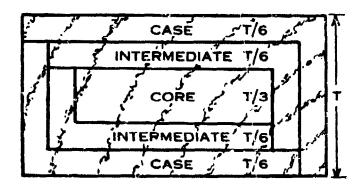
• Mark out the section with pencil on the end grain, as indicated in one of the accompanying diagrams, and identify each piece with a suitable number. It will be noted that different methods of marking are indicated; the one chosen will depend on the type of saw to be used and whether the moisture content of an intermediate zone is required in addition to the moisture content of the core and the case. Division into three zones is normally necessary only for fairly thick stock — say 40 mm or more in thickness.

• Cut the sections along the marking lines and proceed with scraping, weighing and drying as described previously. The two case pieces may be weighed separately or together depending on whether a comparison between the moisture contents of the two sides is required or simply an average case moisture content; this would also apply to the two intermediate pieces if these have been cut.









Electrical Moisture Meters


Determination of the moisture content of timber by electrical means can be made with instruments which fall into two main groups - those based on the relation of the moisture content to the electrical resistance of the timber (resistance-type) and those based on its relation to the dielectric properties of the timber (capacitance-type). Because their readings are influenced by the density of the board, capacitance-type meters are not as convenient as resistance-type meters for general use. However, they can be used at moisture contents below the range of the resistance-type meter. Both types lend themselves to permanent installation on machines or production lines where they can be arranged to check automatically each piece of timber moving through the machine or along a conveyor. In such an installation, timber above a chosen moisture content causes a lamp to flash, or the wet stock to be marked automatically. Permanent installations for monitoring the moisture content of the charge of a drying kiln are also available.

Resistance-type Meters

Oven-dry wood is an extremely good electrical insulator, but the electrical resistance falls rapidly as the moisture content increases until a moisture content of about 30% is reached. Above this, further decrease in electrical resistance is relatively small.

If the electrical resistance of a particular species of timber is known for different moisture contents, then the moisture content of any specimen of that species can be determined by measuring its electrical resistance. The relationship between electrical resistance and moisture content is, however, not identical for all species.

Because the electrical resistance of wood at normal air-dry moisture contents is very high, special instruments had to be developed to measure it. These instruments are portable, self-contained, and generally operate from batteries, although power supplies are available with some makes which can be plugged into an ordinary power point. They are simple to use, sufficiently robust for industrial use, and full details of procedure for operation, which vary slightly according to the make, are supplied by the makers.



Resistance-type moisture meter with mains power unit.


The resistance is usually measured between probes or 'electrodes' driven into the wood. For ordinary use, especially when testing large quantities of timber, blade electrodes mounted on a special hammer are recommended.




Blade electrode assembly.

The blades should be driven in to their full depth. They must be driven with their wide faces along the grain as shown and not across it, otherwise a good contact will not be obtained and this will result in a false reading.

For special purposes, needle electrodes using gramophone needles suitably tempered, may be found more satisfactory, particularly where it is desirable to minimize damage to the timber. Two styles of needle electrode assemblies are illustrated. The needles should be inserted so that the current flows in the direction specified in the instructions supplied with the meter. The direction of the flow of current between the needles can be ascertained by visual inspection. Looking at the end of the electrode assembly when the needles of the electrode are pointed towards the observer, it will be seen that the needles are mounted in pairs on two metal blocks. The current flows from the pair on one block to those on the other.




Needle electrode assembly.



Blade electrodes are driven with the grain of the timber.

Needles cannot be used on a hammer mounting like blade electrodes, because they would break when being driven. For use on soft timbers, a simple 'press-in' hand grip is used, but for harder timber it is necessary to use a light hammer.

A pair of nails driven into a piece of timber may be used as electrodes for a resistance-type meter. The nails should be spaced the same distance apart as the blades of the normal electrodes so that contact may be made with the nails by resting the tips of the blades on the heads of the nails, or



Moisture meter with needle electrodes and hammer.

alternatively a special nail electrode contactor like the one shown (top p. 10) may be obtained for this purpose.

Plain or insulated nail electrodes are used in special circumstances such as the measurement of core moisture contents of thick material or the carrying out of measurements on timber with moisture gradients. The depth to which the nails are driven will be governed by the depth at which the moisture content is to be measured.


Insulation of the nails is necessary where it is desirable to avoid the effect of surface moisture. The insulation of a 3.75×75 mm nail is effected by slipping a 65 mm length of 3.50 mm inside diameter P.V.C. sleeving over the shank, leaving 10 mm of the pointed end exposed. Predrilling for the nails is necessary in this case. For 3.75 mm nails a hole should be drilled with a 2.8 mm bit to the depth where the moisture content is to be measured. The top of this hole should be enlarged with a 5.20 mm or larger bit to provide clearance for the P.V.C. sleeving, but leaving the last 10 mm at 2.8 mm diameter to contact the exposed tip of the nail. The partly insulated nail electrode is now inserted in the hole and gently driven the last 10 mm.

The sliding hammer electrode, which some manufacturers supply, affords a more convenient electrode system than the insulated nails. It consists of a sliding weight used to drive a pair of insulated steel spikes to a measurable depth in the timber as shown overleaf.

These spikes are coated with a tough enamel insulation, but the tips are left bare in order to perform the same function as the insulated rails. A gauge indicates the depth of penetration and the spikes may be readily extracted by means of the sliding weight.

Electrodes mounted in a compression cell are available for testing granular or finely divided material such as sawdust, chips, or fibre.

In the range below 24%, readings obtained directly from the moisture meter scale should be treated as approximate only, until corrected for species. Temperature corrections should also be applied if the temperature of the timber does not lie in the range 17° -23°C. Within the limits of 8 and 24%, results within 1% of the true value can normally be expected, provided that an average of several readings is obtained and corrected for temperature and species. (See the tables on pages 15 and 19-31). However, it should be borne in mind that at a given moisture content and temperature there is some variation of readings within a species, and that the calibration of instruments and the corrected moisture contents for various species are based on average figures for each species. Therefore, errors in excess of 1%may be obtained occasionally. If there is reason to suspect such an error, a check test by oven-drying can be made.

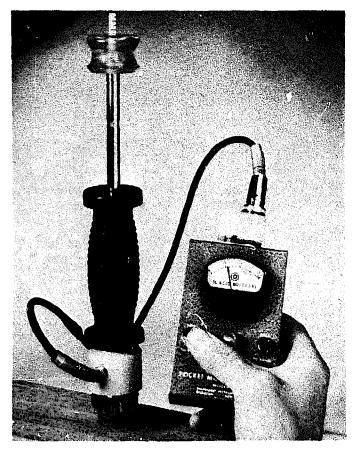


A special contactor is available for use with nail electrodes.

When measurements are made with a resistance-type meter in the low moisture content end of the range, i.e. below 8%, inaccuracies frequently occur because surface contamination of the insulation lowers its resistance. If any doubt exists regarding the resistance of the insulation, the electrodes should be plugged in and the meter turned on. Then, with the range selector set at the lowest range and the electrodes held free from any object, the indicated moisture content should be less than the minimum scale calibration. If the meter indicates some measurable value of moisture content, probably the insulation resistance is low as a result of moisture and/or dirt having accumulated on the insulation of the electrodes or plug and socket connecting them to the meter. Dirt and moisture may be removed

with a clean dry cloth or, in bad cases, with a clean cloth dipped in anaesthetic ether (diethyl ether).

Above 30% moisture content the accuracy of measurements decreases markedly so that meter readings should be treated only as rough approximations to the true moisture content. At very high moisture contents, errors in the vicinity of 10% moisture content are to be expected.



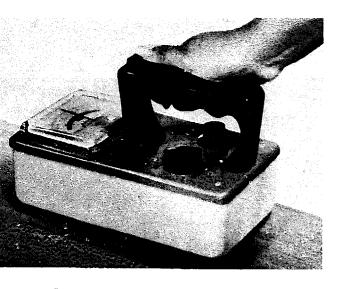
Sliding hammer electrode system and pocket size moisture meter.

apacitance-type Meters


Moisture meters of the capacitance type epend for their operation on the change in a dielectric properties of timber with oisture content, and incorporate a radioequency oscillator to supply the power to rry out the measurements. These instruents are usually operated from batteries, at where portability is not required they ay be operated from power mains.

The electrodes of capacitance-type meters e usually in the form of four or more metal surfaces or buttons which are pressed against the timber to be tested. Electrodes mounted in a cell for testing granular or finely divided material are also available, as with resistance-type meters.


Capacitance meters are sometimes calibrated directly in percentage moisture contents, but usually the scales are marked with arbitrary numbers and reference tables for moisture content provided – but even so, calibration for a particular species is not as



Capacitance-type moisture meter.



Typical button electrodes on a capacitance-type moisture meter.



Low penetration electrode system of a capacitance moisture meter suitable for use with veneer.

satisfactory as with resistance-type meters. Readings given by capacitance-type meters depend on the density of the wood and there is commonly sufficient variation in density within a species to introduce errors if species calibration is adopted. However, some applications exist where the effects of variations in density are not large and readings can then be of real value. For example, when testing veneer at moisture contents below 6%, a capacitance-type meter is often the only type capable of giving a rapid indication. A few determinations made by the oven-drying method to calibrate the meter will enable the experienced operator to decide on two meter readings between which he knows a satisfactory product is achieved.

Whereas the lower limit of resistance-type moisture meters is about 6%, capacitancetype meters can be used to obtain readings down to zero moisture content. They may also be used over most painted or polished surfaces without error and without marking the finish.

Microwave moisture meters fall into the same group as capacitance meters but differ somewhat in that they use a very much higher frequency current to carry out the measurements. Their main advantage over the resistance and conventional capacitance meters lies in the fact that they do not respond to changes in resistance to the same degree as these meters, and so are less affected by the preservative salts used in treated timber. They are well suited to continuous monitoring of moisture content since there are no electrodes requiring physical contact with the timber being tested. However, their high cost limits their use to plants with a large throughput.

Factors Affecting Readings

Species and Density

The readings of resistance-type meters must be corrected for the species of timber being tested because the moisture contentresistance relationship varies from one species to another. This variation is not due so much to density changes but rather to changes in amount and type of extractives contained in the wood. On the other hand, capacitance-type meter readings are affected mainly by density variations because this meter measures the amount of water per unit volume in the wood, and, as moisture content is proportional to the amount of water per unit weight of the wood, the relationship between weight and volume, in other words, the density, is the property relating capacitance meter readings to moisture content. Species calibration is, therefore, satisfactory for the resistance type but not as satisfactory for the capabitance type, since there is commonly considerable variation in density between specimens of the same species.

In the past, a moisture content-resistance relationship for Douglas fir was established in the U.S.A. This relationship is still used both in Australia and the U.S.A. for the calibration of resistance-type meters. However, it should be remembered that this calibration is not accurate for locally grown Douglas fir, and the correction data for this timber are supplied in the main table of corrected moisture contents.

The correction data given in this table are applicable only to readings obtained from resistance-type meters calibrated for nominal resistance values for Douglas fir. As this basis of calibration is by no means universal, intending purchasers of resistance-type moisture meters calibrated on a different basis should satisfy themselves that adequate correction data are supplied by the manufacturers. If correction data are required for a ecies of wood not listed in the tables or or meters not calibrated for Douglas fir, the llowing procedure will give reasonably liable results for a limited range of oisture contents.

) From sound material, free from moisture adients and at roughly the desired moisture ontent, cut four or five specimens to finish proximately 125 mm long, 75 mm wide and 15 mm thick. Each specimen should be aken from a different board, if possible, and an identifying mark added.

2) Take a moisture meter reading (M.M.R.) n each side of every specimen and note the verage reading for each specimen.

3) Obtain the moisture content (M.C.) of ach specimen by oven-drying as described reviously. It will not be necessary to ection the specimen unless its weight xceeds the range of the balance or weights vailable.

In the example given in the table below, he moisture contents calculated by ovenrying represent the corrected moisture meter eadings for each specimen. An average of

pec. 10.	Average M.M.R. (%)	Original wt., <i>a</i> (g)	Oven-dry wt., b (g)	Corr. M.M.R. = M.C.(%) = $\frac{(a-b)}{b} \times 100$
1	12.4	120.0	104.9	14.4
2	13.2	118.5	103.7	14.3
3	12.8	120.7	105.6	14.3
4	12.8	118.4	103.5	14.4

he M.M.R.'s and these calculated moisture contents, rounded off to the nearest whole number, gives 14% as the actual or corrected value for a meter reading of 13% and it would be sufficiently accurate to assume that he 1% difference between these averages would be valid at meter readings of 12-14% nclusive as indicated.


M.M.R.(%)	12	13	14
Corr. M.C.(%)	13	14	15

If extension of the range is required, further tests should be carried out with material at higher or lower moisture contents.

Moisture Distribution

The moisture in a board is not always distributed uniformly, and when the moisture content varies along the length, across the width, or through the thickness of the board, we say that a moisture gradient is present. Moisture gradients are produced during the drying of timber by the outer layers losing moisture more rapidly than the core. Surface wetting of an otherwise dry board will produce a reversed moisture gradient where the exterior layers are wetter than the core. Wet patches may also be present in otherwise dry material.

If the board to be tested has a severe moisture gradient or wet patches, readings taken in the ordinary way with either type of meter will be misleading. They will not be an average for the whole board, and this type of error tends to be greater as the



Measuring moisture gradients on a freshly cut cross section.

thickness of the board increases. Moisture gradients due to a wet core can be detected and measured with a resistance-type meter by driving a pair of nail electrodes, or the spikes of a sliding hammer electrode, into the board 5 mm or more at a time and taking meter readings as described previously at each penetration until the nails or spikes reach the centre of the board. Another method which will also detect and measure reversed moisture gradients depends on driving blade or nail electrodes into the end grain of a freshly cut cross section of the board. A series of readings taken at various positions between the outside and centre of the section will reveal the type and severity of a moisture gradient.


Readings can be obtained with a capacitance-type meter by resting the electrodes on nails driven into the timber. This is not recommended, however, as the calibration will no longer be valid and a separate investigation will be required to recalibrate the instrument. The question of which electrodes to rest on the nails could also become a problem, especially where button electrodes are used. For this reason moisture gradients are more easily determined with a resistance-type meter.

Unless the precautions described are taken, average readings may not be obtained on timber with severe moisture gradients, the reason being that resistance-type moisture meters indicate the highest moisture content with which the electrodes are in contact.

Thickness of Specimen

The electrodes for testing sawn timber usually have blades about 10 mm long, intended to give an average moisture content of stock about 25 mm thick. Tests of thicker stock should always be supplemented with tests of moisture distribution, but tests of thinner stock will give accurate readings provided the stock is thick enough to allow a firm contact and moisture gradients are not severe.

When veneer is to be tested, reliable results may be obtained by means of needle electrodes inserted in the sheet so that the current flow is along the grain. The electrodes should be lifted clear of the table or bench supporting the veneer and the corrections for temperature and species should be applied to the meter reading obtained as for thicker material.



Needle electrodes used for veneer measurements.

When veneer less than about 1.5 mm thick is to be tested, better contact will be obtained by stacking several sheets of similar moisture content and piercing them all with the needle electrodes as if they were a single sheet.

The effective depth of measurement of the electrodes of most capacitance-type moisture meters varies with different designs, and reference to the instructions should be made to obtain this information. Two types were shown on p. 11 - one for testing material up to 50 mm in thickness and one for testing veneer up to 3 mm thick.

Measurements with these electrodes are generally confined to one side of the board or sheet of veneer unless moisture gradients are suspected, then it would be advisable to take readings on both sides, especially when testing thick material. An alternating electric field, which penetrates the wood to a predetermined depth, is produced at the electrodes and the meter reading indicates the amount of water in the wood penetrated by

	10	mp	CERT	ure (One	CUDI			C US	e wi		SIST.	nce-	туре	moi	stur	e me	ters				
Meter reading (%):	6	7	8	9	10	11	12	13	14	15	16	17	18	19	20	21	22	23	24	25	26	27
Temp. of wood when tested (°C)			i.				M	eter	read	ing (corre	cted	for	tem	perat	ture	•				-	
0	8	9	10	11	12	14	15	16	17	18	20	21	22									
5	7	8	9	11	12	13	14	15	16	17	19	20	21	22								
10	7	8	9	10	11	12	13	14	15	17	18	19	20	21	22							
15	6	7	8	10	11	12	13	- 14	15	16	17	18	19	20	21	22						
20	6	7	8	9	10	11	12	13	14	15	16	17	18	19	20	21	22					
25		6	7	8	9	10	11	12	13	14	15	16	.17	18	19	20	21	22				
30		6	7	8	9	10	11	12	12	13	14	15	16	17	18	19	20	21	22			
35			6	7	8	9	10	11	12	13	14	15	16	16	17	18	19	20	21	22		
40			6	6	7	8	9	10	11	12	13	14	15	16	17	17	13	19	20	21	22	
45				6	7	8	ò	9	10	11	12	13	14	15	16	17	18	18	19	20	21	22
50					6	7	8	9	10	11	11	12	13	14	15	16	17	18	19	19	20	21
55					6	6	7	8	9	10	11	12	13	13	14	15	16	17	18	19	20	20
60						6	7	8	8	9	10	11	12	13	14	15	15	16	17	1.8	19	20
65							6	7	8	9	10	10	11	12	13	14	15	16	16	17	18	19
70							6	6	7	8	9	10	11	12	12	13	14	15	16	16	17	18
75								6	7	8	8	9	10	11	12	12	13	14	15	16	17	17
80									6	7	8	9	10	10	11	12	13	13	14	15	16	17
85									6	7	7	8	9	10	11	11	12	13	14	14	15	16
90										6	7	8	8	9	10	11	11	12	13	14	15	15
95										6	6	7	8	9	9	10	11	12	12	13	14	15
100											6	7	7	8	9	10	10	11	12	13	13	14

Comperature correction data for use with resistance-type moisture meters

* Advantage has been taken of the work of Keylwerth and Noack, published in Holz als Roh- und Werkstoff 14, 162 (May 1956) in the compilation of this data.


Temperature corrections should be applied before species corrections.

the field. However, the presence of moisture gradients or surface wetting can make these indications very misleading because the surface layer of the wood on which the electrodes rest will have a disproportionately large influence on the meter reading.

The button type of electrode, shown on p. 11, produces a field with a penetration of 25 mm, and therefore it will test to the centre of a 50-mm board. Tests on timber less than 25 mm thick can be carried out by stacking boards of the same moisture content to obtain a minimum thickness of 25 mm and applying sufficient pressure to the electrodes to hold the boards in close contact.

For testing thin material such as veneer, 3 mm or less in thickness, a capacitance-type moisture meter with a special veneer electrode (see p. 11) is available with which readings may be taken on single sheets of 3 mm veneer, or several thinner sheets of similar moisture content, stacked to a minimum thickness of 3 mm. Indications on 6 mm thick material would also be possible by averaging several readings taken on both sides of the sheets.

Another method of measuring moisture content which is applicable to veneer, is based on the measurement of the relative humidity of a small volume of air adjacent to the surface of the sheet. Hygrometers suitable for this purpose are available commercially. The readings of these meters are not appreciably affected by chemical treatment, and they require no species corrections, but in the tests conducted at this Division, approximately 10 minutes was required to obtain stable readings. It was also found that some means of sealing the air space enclosed by the instrument and the veneer during the time taken to obtain a reading was essential for accuracy.



Surface hygrometer in use on veneer.

As surface hygrometers measure case moisture contents only, the severe gradients which may be present in freshly dried veneers can lead to incorrect results.

Temperature

The electrical resistance of wood varies with temperature, and readings made with

resistance-type moisture meters will be too high if the timber is hot, and too low if it is very cold. Most resistance-type meters are calibrated for testing timber at 20°C and corrected readings for other temperatures are set out in the table on p. 15. Readings should be corrected for temperature before being corrected for species.

Temperature corrections are important when moisture content measurements are being made in a kiln during drying. Under these circumstances, temperature measurements may be made with thermocouples embedded in holes drilled into the boards. The leads from the thermocouples are brought outside the kiln and connected to a suitable instrument in much the same way as leads are brought out to monitor the moisture content of boards in the kiln. In some instances, when drying is nearly complete, the dry-bulb temperature in the kiln may be sufficiently accurate for the purpose.

No temperature corrections have been established for capacitance-type moisture meters, and the instructions issued with some meters indicate that none are necessary at temperatures between 10 and 43°C. However, it would be well worthwhile to make an independent check. Choose a species commonly tested and take meter readings on several samples at room temperature and then at other temperatures at which measurements may be required. Care should be taken to prevent the gain or loss of moisture in the interim by sealing the samples in suitable airtight wrappings of plastic or aluminium foil.

Contact

Firm contact is essential for reliable readings. In general, needle or blade electrodes should be driven to their full depth into sound wood. Pressure-type electrodes for either type of meter should be used on flat, machined surfaces only and adequate pressure applied to ensure good contact. Poor contact with any type of electrodes will ult in low readings.

servatives, Glues, etc.

Readings of resistance-type moisture ters will generally be inaccurate if the od has been treated with preservatives or the electrodes approach or penetrate glue es. However, many hot-pressed synthetic e lines have little effect provided they are ly cured and the moisture content of the rounding wood is less than 15%. It has o been found that veneer treated by the p-diffusion process in a 3% solution of rax will still give reasonably accurate inditions at moisture contents below 15%. The e of the error will depend on the type of eservative or glue used, as well as on the pisture content of the wood. If the timber s been treated with a preservative, the for will depend partly on the quantity tained in the wood.

The table below shows the effect of essure treatment with a waterborne presertive salt solution on electrical resistance oisture meter readings. The effect of two ch salts was investigated using radiata pine the test species. The treatments consisted :

A copper-chromium-arsenic (CCA) preservave salt. The average retention after treatent with this salt was 11.33 kg/m^3 , or 707 lb/ft³ of dry salt.

A fire retardant preservative for fence osts. The average retention after treatment with this salt was 12.67 kg/m³, or 0.791 lb/ft^3 of dry salt.

No significant difference was detectable between the effects of the two treatments on electrical resistance moisture meter readings. However, compared with readings on untreated material the error produced by either of these preservative salts is quite marked. As can be seen from the table, it represents 2% at the lowest moisture content, and 4% at the highest.

In general, meter readings taken on timber treated with a waterborne preservative salt tend to be higher than those taken on the same untreated material at the same moisture content. In other words, the timber is generally drier than the meter readings would indicate. On the other hand, oily preservatives tend to produce the opposite effect.

If any doubt exists regarding the accuracy of moisture content determinations ascertained by means of a moisture meter, either the oven-drying method or the solvent distillation method should be used. Usually, the oven-drying method will provide sufficient accuracy if the instructions given in the section headed 'Testing by Oven Drying' are followed. The oven-drying method fails when volatile oils are present in significant quantities in the wood. Timber that has been pressure-treated with creosote or other oily preservatives would contain sufficient volatile oils to render the ovendrying method inaccurate.

														_			
eter reading moisture content)	8	9	10	11	12	13	14	15	16	17	18	19	20	21	22	23	24
prrected moisture content r untreated radiata pine	10	11	12	13	14	15	16	17	18	19	20	21	22	23	24	25	26
prrected moisture content r radiata pine treated ith CCA or fire retardant eservative salt	8	8	9	10	11	12	13	14	15	16	16	17	18	19	20	21	22

Precautions in the Use of Moisture Meters

• Follow in detail the instructions for the particular instrument used.

• Test the electrode circuit regularly by bridging the electrodes with your hand; the meter should then show an apparent high moisture content. Handling of the insulation of the electrode assembly should, however, be avoided as perspiration and dirt will produce errors at low moisture contents.

• Switch off batteries when the instrument is not in use.

• Take care not to injure the insulation of the flexible leads. Check insulation resistance as described in the section headed 'Electrical Moisture Meters'.

• Straighten blade electrodes with a small pair of pliers as soon as they begin to bend.

• Do not take an instrument into a hot kiln.

• Keep the instrument dry and clean.

• Treat the instrument with every possible

care and do not subject it to mechanical shock.

• Take special precautions when testing thick or very thin material.

• Take several readings in different parts of a board to check evenness of drying.

• Do not test over obvious surface checks.

• Do not test timber with a wet surface without using insulated electrodes.

• Place less reliance on readings obtained on plywood constructed with glues mixed with water even though the glue line may seem to be thoroughly dry.

• Place less reliance on readings obtained from timber suspected of having been treated with chemicals or having had prolonged contact with sea water; use the oven-drying method if greater accuracy is required.

• Apply the species correction if a resistancetype meter is used. Use the appropriate species scale of a capacitance-type meter.

2
Doughs
for Do
calibrated
: meters
moisture
resistance
electrical
data for e
data
correction
Species

•																			1	
	Meter reading (% moisture content):	moisture content);	6	1	90	6	1 01	1	2	3 1	4 15	16	17	18	19	20	21	22	23	54
• •	Standard trade common name (AS 1148, 1971) (AS 02, 1970)	Trada reference name						0	Corrected	1	moisture		content	, 				nder er State		
· ·= ·9	albizzia, New Guinea albizzia, Solomon Is.	Albizia falcataria Albizia falcataria and Aminahacae	4	œ ►	6 6	8	1 0 1	10	2 1 0 1	11	4 15 2 13	16	17	18 15	19	20	21	22 18	23 19	24 27
**	alder, blush	Sloanea australis vvn Echinocarnus australie	9	1	8	30	6	0	10 1	1	2 12	13	14	14	15	16	16	11	18	61
	alder, brown	syn. Ackama paniculata Syn. A. muelleri	80	9	101	10 1	1	2	3 1	3 1	4 15	15	16	17	18	18	19	20	20	21
.4	alder, rose	Ackama australienzis svn. 4. ausdrivsluls	٢	80	6	10	10	1 1	2 1	3	3 14	15	1 91	16	11	18	18	19	20	21
	almond, Indian	Terminalia pterocarpa	~ ~	~ ~	3 00	00 0	6.0			~	2 12		-	4:				11		
	amoora. New Guinea	t terocymotum vecturu Amoora cuculata	0 W	- 10	- [-	 • •			 		-	• •	* c-		-	9		10		40
	antiaris, New Guinea	Antiaris toxicaria	. ~	> 00	· 6			- 7 - 7	•	•	• •••	• ••••	• 🔫	2 00	-		1 0	12	121	
CU)	apple, black	Planchonella australis svn. Sideroxybn australe	6	6	<u> </u>	10	-		-	-				16	-		-	19	19	-
C.	ash, alpine	Eucalyptus delegatensis svn. E. eigantea	80	6	0	1 1	2 1	3 Iv	4	s 16	\$ 17	18	18	19	20	21	22	23	24	25
rđ	ash. Bennett's	Flindersia bennettiana	٢	90	6	10	1	-	-	3 14	15	15		17			-			33
	ash, Crow's	Flindersia australis	- 00	6	. 9	10	-	12 12			t snij	15	29	1	1	181		20	10	51
C.	ash, European	Fraxinus excelsior	80	80	6	10		-				15		17					3	
cu	ash, hickory	Flindersia ifflaiana	œ	80	6	101	-	-	, manag		1 14	15		17			-		4	
-	ash, mountain	Eucalyptus regnans	œ	6	0	1	2	-			-	18		19			2		2	
(1	ash, red	Alphitonia excelsa	Q	2	8	90		-	-		-	14		15			-			
	ash, scaly	Ganophyllum falcatum	٢	00	9	1 0			-		-	17		19			2		2	
6	ash, silver, New Guinea	Flindersia amboinensis	7	00	6	10		-			-	16		18			3		10	
7 4	ash, silver, northern	Flindersia pubescens	œ	6	0	0		-	-		-	16		17			-		2	
(1) (1)	ash, silver, Queensland	Flindersia bourjotiana	80	•	1 0	10			-	-	-	17		19			0		3	
æ	ash, silver, southem	Flindersia schottiana	00	6	10	1		-	-	\$ 15	-	17		1 9			2		2	
	ash, silvertop	Euculyptus sieberi	4	S	9	L			-	-		14	-	16			-		2	
		syn. <i>E. sieberana</i>																		
19	aspen, hard	Acronychia laevis	9	2	80	6	= 0	0		5 12	13	14	14	15	16	16	17	18	18	19
ľ																				

Meter reading (Meter reading (% moisture content):	4	-	×	0				14	ľ	¥۲	12	J.R	ļ	Ę	5	16	2	7
Standard trade common name		•	•	•			4	4.		•		1 N) 1,241	`		4	4		F
(AS 1148, 1971) (AS 02, 1970)	Trade reference name						•	Corrected		moisture		content				÷.			
Baltic, red	Pinus sylvestris	11	12	13							50	20	21	53	23	24	24	25	26
Baltic, white	Picea abies syn. P. excelsa	80	σ	10	Π	12 1	13 I	14 15	5 16	17		20	21	22	23	24	25	26	27
basswood, Fiji	Endospermum macrophyllum	9	9	~							- •	13	14	1	15	16	16	- 11	18
basswood, New Guinea	Endospermum medullosum	٢	٢	00								16	9	11	18	19	20	20	21
basswood, Solomon Is.	Endospermum meduilosum	Ś	9	9							12	13	13	-	15	16	16	17	%
basswood, silver	Tieghemopanax elegans	00	6	10							- •	16	17	8	18	19	20	21	22
•	syn. Panax elegans													14 1					
bauvudi	Palaquium Jidjiense	1	1	8	6	9	10 11	-	1 12	1	13	14	15	15	16	17	11	18	18
	and P. vitilevuense																		
bean, black	Castanospermum australe	80	σ	10		12 1	-	4	÷			18	61	20	21	32	23	24	25
beech, European	Fagus sylvatica	2	00	9			-	-	2 13			15	16	17	18	18	61	20	21
beech, myrtle	Nothofagus cunninghamii	2	80	9	10	II	11 12			14	15	16	1	18	18	19	50	21	22
beech, silky	Citronella moorei	Φ	9	01	-		-	3 1	1			16	17	18	18	19	50	20	21
	syn. Villaresia moorei												•					6	
beech, silver	Nothofagus menziesii	6	9	2	10	11	2	5	EI (14	14	15	16	16	17	17	18	19	19
beech, Wau	Elmerrillia papuana	œ	9	11					6 17		19	20	21	22	23	24	52	26	27
beech, white (Queensland)	Gmelina leichhardtii	L	80	9			-	-		-	16	17	18	19	19	20	21	22	23
beech, white (Fiji)	Gmelina vitiensis	9	٢	00				-			15	15	16	11	18	19	20	20	21
birch, white	Schizomeria ovata	œ	σ	10				-		-	16	17	18	18	19	20	21	22	22
bishop wood	Bischofia javanica	9	٢	99	æ	6 7	10 11	-	2 12	13	14	57) 	16	16	17	18	19	19	19
blackbutt	Eucalyptus pilularis	٢	80	6	•	-			-		17	18	19	20	21	57	23	24	52
blackbutt, Western Australian	Eucalyptus patens	80	σ	10		-		-	-	-	17	18	61	20	21	55	23	24	55
blackwood	Acacia melanoxylon	80	6	6				2 13	14	15	16	16	17	18	19	20	20	21	22
bloodwood, red	Eucalyptus gummifera svn F corvmhoen	6	10	10	-			-	15	16	17	18	19	19	20	21	22	23	23
bollywood	Litsea reticulata	2	٢	~			T	-		1	15	16	16	17	18	10	00	21	5
box, black	Eucalyptus largiflorens	7	20	6	10	11	12		4 15	16	11	80	61	50	21	55	33	54	12
	syn. E. bicolor) [• ŧ.	}
box, brush (New South Wales)	Tristania conferta	S	9	1	~		8				11	12	12	13	14	1	I	ł	ł
box, brush (Queensland)	Tristania conferta	9	5	œ		م	3 6	01 0	11	11	12	12	13	E1	14	ł	ł	ł	I
box, grey	Eucalyptus hemiphloia	6	10	11			3 14	-		-	17	17	18	61	20	20	21	22	23
box, grey, coast	Eucalyptus bosistoana	00	6	10		-		-		-	16	17	18	18	19	20	21	22	22
box, kanuka	Tristania laurina	œ	œ	6			_		-	-	16	16	17	18	19	20	20	21	22
																	İ		

Standard trade common name (AS 1148, 1971) (AS 02, 1970)	Trade reference name						Ŭ	Corrected		moisture		content						:	1
boxwood, New Guines boxwood, yellow	Xanthophyllum papuanum Planchonella pohlmaniana syn. Sideroxylon pohlmanianum	r 6	~ 6	80	9 1	6 -		1 12	3 14 1	14	14	15 15	15	16	17	17	19	19 19	22
brachychiton, New Guinea	Brachychiton carruthersii wo. Stermia carruthersi	é,	1	٢	80	60	6	9 10	11	11	12	12	13	13	14	15	ł	ł	i.
bridelia	Bridelia minutiflora	~	00 (6.				-	-		18	19	21	22	23	24	25	26	53
brigalow	Acacia harpophylla	~ `	ж r							-	16			61	2	50	77	77	2 8
DrownDarre! huchanania	Eucalyptus Jastgala Budanania mazaana	0 4	- 4	7 0		39		-	-	-		01	12		0 1	7 9	2 2	17	3 2
burckella, Solomon Is.	Burckella obovata	o vo	, vo	- 10	• ~	4 N 60		30 10	12						4	2 1	1	2-1	3 1
butternut, rose	Blepharocarya involuctigera	9	٢	00		—	-	-		-	13	14			16	17	18	19	19
calophyllum, Fiji	Calophyllum leucocarpum and C. vitiense	1	20	1 9	10 1	10 11	1	2 13	14	15	16	16	17	18	19	20	21	22	23
calophyllum, New Guinea	Calophyllum papuanum	9	2	80	_	10 1		-		-	17	18	19	20	21	22	23	24	26
calophyllum, Solomon Is.	Calophyllum kajewskii and C. vitiense	9	6	1	20	-	0 10	11 0	12	13	4	14	15	16	17	18	18	19	50
camphorwood, New Guinea	Cimamomum spp.	٢	80	9	-			-	-	14	15	16	17	17	18	19	20	21	21
campnosperma, New Guinea	Campnosperma brevipetiolata	9	٢	80	-						15	16	16	17	18	19	20	20	21
campnosperma, Solomon Is.	Cumpnosperma brevipetiolata	4	S	9	1	8	6			12	13	14	14	15	16	17	8	19	50
canarium, New Guinea	Canarium oleosum	9	~	80	_			-	-	-	14	15	16		17	18	1 9	20	51
canarium, Fiji	Canarium vitiense, C. smithii	9	٢	80	-			-			15	16	16		80	19	20	20	21
	and Canarium spp.																		
canarium. Solomon Is.	Canarium selomonense	Ś	9	~	~	80	с. С.	9 10	11		12	13	13	14	15	16	16	17	18
carabeen, yellow	Sloanea woollsii	-	8	6		-	-			-	14	15	16		11	18	90	61	8
cathormion, New Guinea	Cathormion umbellatum	S	9	9						10	11	12	12	13	ł	ł	ł	ł	ł
	subsp. <i>unbellatum</i>																		
cedar, red	Toona australis syn. Cedrela toona var. australis	œ	6	10		7	9 7	1 6	11	18	19	20	21	22	23	25	26	21	51
cedar, western red	Thuja plicata	9		80	8	-		1 12	-	-	14	15	16	16	17	18	19	20	8
cedar, white	Melia azedarach var. australasica	œ	6	10 1		2 E	3 1	4 15	16	17	18	18	19	20	21	22	23	24	24
celtis. New Guinea	syn. <i>Meita aubu</i> Celtis nymanni and Celtis spo.	٢	٢	a c	•	6	0	1 12	12	13	14	14	15	16	17	17	18	10	19

Meter reading (% moisture content):	moisture content):	9	٢	00	6	91	11	12	13	14	15	16	17	18	19	20	21	22	23	24
Standard trade common name (AS 1148, 1971) (AS 02, 1970)	Trade reference name					at.		ā	Corrected		moisture		content							1
celtis, Solomon Is. Cheesewood, white (New Guinea) Alstonia scholaris	Ceitis philippinensis) Alstonia scholaris	S L	Ś	- 6	د- ب	8 Q	8 1	12	9 13	10	11	12	12	12	13	14	1 6	1 2	1 02	- 12
cheesewood, white (Qucensland) Alstonia scholaris	Alstonia scholaris	9	~	œ	6	10	10	11	12	13	14	15	15	16		18	61	20	20	21
cheesewood, white (Solomon Is.) Alstonia scholaris	Alstonia scholaris	ŝ	Q	~	1	8 0	9	9	10	11	12	12	13	14		15	16	11	17	18
cleistocalyx	Cleistocalyx myrtoides	-	30	•	10	11	12	13	14	15	16	16	17	18		20	51	52	23	24
	syn. Acicalyptus myrtoides	•	`	ę	¢	•										6	ç	ę	į	ę
coachwood	Ceratopetalum apetalum	ŝ	٥	-	œ	5	01	1	7		*		2	10			י ע	2	77	7
coondoo, blush	Planchonella laurifolia	Q	~	œ	σ	2	10	II	Π	12	12	13	14	14	15	15	16	17	17	8
	syn. Saeroxywn richarau	`	t	¢	ç	¢	¢	¢	ç	\$	-		,	ç	ŝ	4				
cordia, New Culhea	Cordia dichotoma	0	•	-	0	- 04	ע		2	2			71	7			1	1	1	ŧ :
corkwood, grey	Erythrina ve spertili o	~	80	9	σ	01	20	11	12	12	13	13	14	14	15	15	16	11	11	8
cudgerie, brown	Canarium australasicum	90	9	9	11	11	12	13	13	14	15	15	16	17	11	8	19	61	50	21
	syn. <i>Bursera austrausica</i>																			
dacrydium (N.Z.) (heart)	Dacrydium cupressinum	σ	10	10	10	11	11	11	12	12	12	13	13	13	14	14	ł	ł	ł	ı
dacrydium (N.Z.) (sap)	Dacrydium cupressinum	11	11	12	12	13	13	14	14	15	15	16	16	17		18	ł	ŧ	I	ł
dakua salusalu	Decusso arpus vitiensis	90	9	10	11		12	13		15	91	11	18	19	<u>с</u>	20	51	22	23	24
	syn. Podocarpus vitiensis																			
dillenia (Solomon Is.)	Dillenia salomonense	9	9	2	œ	90	9	10	10	11	12	13	13	14		15	16	17	17	18
doi	Alphitonia zizyphoides	9	~	٢	80	9	10	10	11	12	13	14	14	15	16	17	17	18	19	20
drypetes, New Guinea	Drypetes spp.	80	9	01	10	11	11	12	13	13		15	15	16		17	18	18	19	2
duabanga, New Guinea	duabanga moluccana	9	9	1	90	σ	10	01	11	12	13	13	14	15		16	17	18	19	20
ebony, New Guinea	Diospyros spp.	٢	00	8	9	6	10	10	11	12	12		13	14		15	16	16	ŧ	1
erima	Octomeles sumatrana	٢	œ	×	9	01	11	12	12	13	14	15	15	16		18	19	19	20	21
evodia, white	Euodia micrococca	9	~	œ	80	9	6	10	11	11	12		13	14	14	15	16	16	17	15
fig, Moreton Bay	Ficus macrophylla	۲	æ	6	10	10	11	11	12	12	13	13	14	14		16		17	17	18
fir, Douglas (Vic.)	Pseudotsuga menziesii	90	9	6	10	1	12	13		15	16	11	18		50	51		23	24	25
fir, Douglas (imported)	Pseudotsuga menziesii	5	00	6	10	11	12	12	13	14	15	16	17	18		19	20	21	22	23
galip	Canarium indicum	٢	"	œ	6	6	10	11	11	12	13	13	14		Ś		17	17	18	19
garawa	Anisoptera polyandra	9	٢	8	9	6	10	11		12	13	14	15	15	16	17	18	18	19	20
						ł					l									ł

Standard trade common ante	lard trade common name lard trade common name garo A blue, Sydney E blue, Sydney E blue, Sydney E blue, Sydney E grey, mountain E grey, mountain E grey, mountain E fred, forest E red,	name chyclados arpa arba arctt. a sa							Corre 0 1	cted			conter 1	nt 15		16	5			
and Matrixindendron matrixing matrixing <thmatrixing< th=""> matrixing <t< th=""><th>garo a heart, Queensland blue, Sydney blue, Sydney blue, Sydney grey, mountain grey, mountain grey, mountain e grey, mountain Maiden's manna mountain fe fe fe fe forest red, river rose shining supotted (N.S.W.) fe sugar yellow white sugar yellow white sugar yellow fe forest fe fe fe fe fe fe fe fe fe fe fe fe fe</th><th>chyclados alyx auctt. a teana sa</th><th></th><th></th><th></th><th></th><th></th><th></th><th></th><th>-</th><th></th><th></th><th>14</th><th>15</th><th></th><th>16</th><th>5</th><th></th><th></th><th></th></t<></thmatrixing<>	garo a heart, Queensland blue, Sydney blue, Sydney blue, Sydney grey, mountain grey, mountain grey, mountain e grey, mountain Maiden's manna mountain fe fe fe fe forest red, river rose shining supotted (N.S.W.) fe sugar yellow white sugar yellow white sugar yellow fe forest fe fe fe fe fe fe fe fe fe fe fe fe fe	chyclados alyx auctt. a teana sa								-			14	15		16	5			
a Garage foreburde 7 8 9 10 11 21 21 13 14 16 17 18 19 20 21 22 23 24 bue, Sydray Evalyptus atigna 9 10 11 21 21 21 21 21 22 23 24 bue, Sydray Evalyptus atigna 9 10 11 21 21 21 21 21 21 22 22 23 24 bue, Sydray Evalyptus atigna 7 8 9 10 11 21 21 21 21 21 21 21 22	a heart, Queensland blue, Sydney blue, Sydney blue, Sydney grey grey, mountain manna mountain f mountain f f mountain f f mountain f f f f f f f f f f f f f f f f f f f	a urpa adyx auctt. eana sa							-	-) 1	1	2	18	19
Hope issue 8 9 10 11 12 13 14 15 15 17 18 19 22 23	heart, Queensland blue, Sydney blue, Sydney grey grey grey, mountain be farented Maiden's manna manna manna fe farest red, forest red, river spotted (N.S.W.) fe sugar spotted (N.S.W.) fe sugar sugar yellow fe forest fe forest	a urpa adyx auctt. eana sa				*****			•								15	16	16	17
Endendra compress 9 10 11 21 21 31 41 51 77 18 93 92 21 22 23 24 minian Eucolyptus globulus 7 8 9 11 12 13 14 15 16 77 18 19 20 21 22 23 24 minian Eucolyptus globulus 7 8 9 10 11 12 13 14 15 16 17 18 19 20 21 22 23 24 minian Eucolyptus globulus 8 9 10 11 12 13 14 15 16 17 18 19 20 21 22 23 <th23< th=""> <</th23<>	eenstand ney manian inted inted N.S.W.) Vic.) N.S.W.) inted i i i i i i i i i i i i i i i i i i	a urpa alyx auctt. eana sa							-	-							23	25	27	28
Rev Exceptions arigins 8 9 10 11 12 13 14 15 16 17 18 19 20 21 22 matian Eucolyptus arigins 7 8 9 10 11 21 21 14 15 16 17 18 19 20 21 22 matain Eucolyptus cypellocarps 8 9 10 11 21 21 14 15 16 17 18 19 20 21 22 23 needyptus trindent 9 10 11 12 13 14 15 16 17 18 19 20 21 22 23 titeed Eucolyptus fracted bar 8 9 10 11 12 13 14 15 16 17 18 19 20 21 22 23 24 tite Eucolyptus ratido bar 8	ney manian inted intain hite hite satone Rives natone Rives inter i i in	irpa alyx auctt. a feana sa		_				1111	-	-	-			-			22	23	24	24
maniar Eucolyptus globulus 7 8 9 10 11 12 12 13 14 15 16 17 18 19 20 21 22 Intain Eucolyptus cynication 7 8 9 10 11 12 13 14 15 16 17 18 19 20 21 22 Intain Eucolyptus citriodora 7 8 9 10 11 12 13 14 14 15 16 17 18 19 20 21 22 23 <td>Manian Intain Inted N.S.W.) Vic.) N.S.W.) N.S.W.) Natone River N.S.W.)</td> <td>urpa adyx auctt. a teana sa</td> <td></td> <td></td> <td></td> <td></td> <td></td> <td>2</td> <td>-</td> <td>-</td> <td>-</td> <td></td> <td></td> <td>-</td> <td></td> <td></td> <td>20</td> <td>21</td> <td>22</td> <td>23</td>	Manian Intain Inted N.S.W.) Vic.) N.S.W.) N.S.W.) Natone River N.S.W.)	urpa adyx auctt. a teana sa						2	-	-	-			-			20	21	22	23
Intain Eucorbytus puncerate 7 8 9 10 11 12 13 14 15 16 17 18 19 20 21 22 23 Inted Eucorbytus cycleosrya 8 9 10 11 12 13 14 15 16 17 18 19 20 21 22 23 Inted Eucorbytus infinitient 6 7 8 9 10 11 12 13 14 15 16 17 18 19 20 21 22 23 24 25 16 17 18 19 20 21 22 23 23 23 23 23 23 23 23 23 23 23 <td>intain intain Vic.) N.S.W.) N.S.W.) inte i</td> <td>irpa alyx auctt. eana sa</td> <td></td> <td></td> <td></td> <td></td> <td></td> <td></td> <td>-</td> <td>-</td> <td></td> <td></td> <td></td> <td>-</td> <td></td> <td></td> <td>20</td> <td>21</td> <td>22</td> <td>22</td>	intain intain Vic.) N.S.W.) N.S.W.) inte i	irpa alyx auctt. eana sa							-	-				-			20	21	22	22
Intain Excelopring CypeRocarge 8 9 10 11 12 13 14 15 16 17 18 19 20 21 22 23 nted Eucolyptus critocorps 6 7 8 9 10 11 12 13 14 15 16 17 18 19 20 21 22 23 23 23 23 23 23 23 23 23 23 23 24 17 18 19 20 21 23 24 25 23 24 25 23 24 25 25 25 25 25 26 27 23 23 23 24 25 26<	untain rt N.S.W.)	urpa zdyx auctt. eana sa		-				-	-	Т							21	22	23	24
anted Exactlyptus cirriodora 6 7 8 9 10 11 12 13 14 15 16 17 18 19 20 21 22 23 Eucolyptus mideni 6 7 7 8 9 10 11 12 13 14 15 16 17 18 19 20 21 22 23 24 Eucolyptus fareicubes 6 7 7 8 9 10 11 12 13 14 15 16 17 18 19 20 21 22 23 24 Eucolyptus arenditans 9 10 11 12 13 14 15 16 17 18 19 20 21 22 23 24 Eucolyptus arenditans 7 8 9 10 11 12 13 14 15 16 17 18 19 20 21 22 23 23 24 25 26 27 28 26	N.S.W.) N.S.W.) hite hite satone River in ratione River in rational Rational Rationa	a sa sa sa sa sa sa sa sa sa sa sa sa sa				-		•	-	4 1	4 15						20	21	22	23
Eucolyptus maidenii 6 7 8 9 10 11 12 13 14 15 16 17 18 19 20 21 22 23 24 Eucolyptus maideni 6 7 7 8 9 10 11 12 13 14 15 16 17 18 19 20 21 22 23 24 24 25 16 17 18 19 20 21 22 23 24 25 26 27 21 23 24 15 16 17 18 19 20 21 22 23 24 25 26 27 23 24 15 16 17 18 19 20 21 22 23 24 25 26 27 23 24 25 26 27 23 24 26 17 18 19 20 21 22 23 24 25 26 27 23 23 24 26 11	hite NVic.) NVic.) istone River v.) introne River ver randrana na	а са иа са иа				-		-	-		-				·	5	-	10	10	00
Euclyptus immedia 5 7 8 9 10 11 12 13 14 15 16 17 18 19 20 21 22 23 24 25 25 25 26 27 28 26 17 18 19 20 21 21 21 21 21 21 21 21 21 21 21 21 21 21 21 21 21 21 <th21< th=""> 21 21<td>N.S.W. N.S.W. hite N.S.W. hite Sives A BABABA</td><td>leana Sa</td><td></td><td></td><td>-</td><td>-</td><td></td><td></td><td> </td><td>-</td><td>•</td><td></td><td>-</td><td></td><td></td><td>-</td><td>3 2</td><td>96</td><td></td><td>3 6</td></th21<>	N.S.W. N.S.W. hite N.S.W. hite Sives A BABABA	leana Sa			-	-			 	-	•		-			-	3 2	96		3 6
cutoryprise hymnolise 0 7 0 1	NVic.) NVic.) hite N.S.W.) stone Rives Barara and Barara istone Rives Barara and Barara istone Rives Barara and Barara istone Rives Barara and Barara and Barara and Barara and Barara and Barara and Barara istone Rives Barara and				_			-	-	-	-				-	-	7		35	\$ 2
Eucalyptus datympleana 6 7 8 9 10 11 12 13 14 15 16 17 18 19 20 21 22 23 24 25 25 35 1 15 16 17 18 19 20 21 22 23 24 25 25 36 17 18 19 20 21 22 23 24 25 26 37 18 19 20 21 22 23 24 25 26 36 17 18 19 20 21 22 23 24 25 26 37 8 9 10 11 12 13 14 15 15 16 17 18 19 20 21 22 23 24 25 26 17 18 19 20 21 22 23 24 25 26 17 18 19 20 21 21 21 21 21 21 21 21 21<	rt Vic.) N.S.W.) hite satone Rives SA ETER ETER T						-		-				-		-		1	2	77	7
Excalptus farciculose 8 9 10 11 12 13 14 15 16 17 18 19 20 21 22 23 24 25 25 26 r Eucalyptus treationnis 9 10 11 12 13 14 15 16 17 18 19 20 21 22 23 24 25 26 w.u.e. Eucalyptus grandis 8 9 10 11 12 13 14 15 16 17 18 19 20 21 22 23 24 25 26 w.u.e. Eucalyptus grandis 8 9 10 11 12 13 14 15 16 17 18 19 20 21 22 23 23 23 24 25 26 27 28 20 21 21 21 17 18 17 18 19 20 21 21 21 21 21 21 21 21	r r (Vic.) (N.S.W.) (N.S.W.) (N.S.W.) hnstone River van								-				-		-		20	21	22	33
eth Eucalyptus treationris 9 10 11 12 13 14 15 16 17 18 18 19 20 21 22 23 24 25 26 r Eucalyptus canadialensis 9 10 11 12 13 14 15 16 17 18 19 20 21 22 23 24 25 26 rsyn. Eucalyptus grandi 8 9 10 11 12 13 14 15 16 17 18 19 20 21 22 23 24 25 26 27 28 20 21	r r (Vic.) (N.S.W.) EE F F F F F F F F F F F F F F F F F F	_			-	-		-								-	21	22	23	24
r Eucalyptus camadulensis 9 10 11 12 13 14 15 16 17 18 19 20 21 23 24 25 26 syn. E. rostrata syn. E. rostrata 8 9 10 11 12 13 14 15 16 17 18 19 20 21 22 23 24 25 26 Rucalyptus metalsta 7 8 9 10 11 12 13 14 15 16 17 18 19 20 21 22 23 24 25 26 17 Rucalyptus maculata 7 8 9 10 11 12 13 14 15 16 17 18 19 20 21	r (Vic.) (N.S.W.) (N.S.W.) (N.S.W.) E E E E E E E E E E Mintone River Van Van			-		-		÷		<u> </u>							22	33	24	24
syn. E. rostrata syn. E. rostrata syn. E. rostrata 8 9 10 11 12 13 14 15 16 17 18 19 20 21 22 23 (Vic.) Eucalyptus maculata 7 8 9 10 11 12 13 14 15 16 17 18 19 20 21 22 23 (Vic.) Eucalyptus maculata 7 8 9 10 11 12 12 13 14 15 16 17 18 19 20 21 21 (N.S.W.) Eucalyptus maculata 7 8 9 10 11 12 12 13 14 15 16 17 18 19 20 21 21 21 21 21 21 21 21 13 14 15 16 17 18 19 17 18 16 17 18 19 20 21 21 21 21 21 21 21 <td>(Vic.) (N.S.W.) (N.S.W.) (N.S.W.) E E E E E E E E Mnstone River Van</td> <td>-</td> <td></td> <td>Ξ</td> <td>1 I.</td> <td>-</td> <td></td> <td>-</td> <td>-</td> <td></td> <td>-</td> <td></td> <td></td> <td></td> <td></td> <td></td> <td>24</td> <td>25</td> <td>26</td> <td>27</td>	(Vic.) (N.S.W.) (N.S.W.) (N.S.W.) E E E E E E E E Mnstone River Van	-		Ξ	1 I.	-		-	-		-						24	25	26	27
Eucalyptus grandis 8 9 10 11 12 13 14 15 16 17 18 18 19 20 21 22 23 Circ.) Eucalyptus miens 7 8 9 10 11 12 13 14 15 15 16 17 18 19 20 21 22 23 Circ.) Eucalyptus maculata 7 8 9 10 11 12 13 14 15 15 16 17 18 19 20 21 22 23 CNS.W.) Eucalyptus maculata 7 8 9 10 11 12 13 14 15 16 17 18 19 20 21 21 21 21 21 21 21 21 21 21 21 21 17 18 18 19 20 21 21 21 21 21 21 21 21 21 21 21 21 21 21 2	(Vic.) (N.S.W.) (N.S.W.) E F F F F F F F F F F F F F F F F F F	4																		
Eucalyptus nitens7891011121314151617181920202122(N.S.W.)Eucalyptus maculata7899101112121314151617181920202121(N.S.W.)Eucalyptus maculata789101112121314151617181920202121(N.S.W.)Eucalyptus maculata7891011121314151617181920202121Eucalyptus leucoxybon9910111213141516171819202121greyApharanthe philippensis6789101112121314151617181920greyStreblus brunonianus891011121213141516171819greyStreblus brunonianus89101112121314141516171718greyStreblus brunonianus89101112121313141516171718greyStreblus brunonianus	(Vic.) (N.S.W.) (N.S.W.) E E F F F F F F F F F F F F F F F F F	dis	•	_			-	-	-	-							21	22	23	24
(Vic.)Eucalyptus maculata789101112121314151617181820(N.S.W.)Eucalyptus maculata78910111212131415151617181820Eucalyptus relaces/yr89101112131415151617181820202121Eucalyptus cladocalyx891011121213141516171819202121Eucalyptus leucoxybun99101112121314141516171818greyApharanthe philippensis6789101112121314141516171818greyStreblus brunonianus899101112121314141516171718syn. Pseudonorus brunonianus89101112121314141516171718greyStreblus brunonianus8910111212131414151617171819greyStreblus brunonianus6789101112 <td>(Vic.) (N.S.W.) E (N.S.W.) E E E E E E E hnstone River P an</td> <td></td> <td></td> <td></td> <td>-</td> <td>_</td> <td>-</td> <td>-</td> <td>-</td> <td>-</td> <td></td> <td>-</td> <td></td> <td></td> <td></td> <td></td> <td>20</td> <td>21</td> <td>22</td> <td>23</td>	(Vic.) (N.S.W.) E (N.S.W.) E E E E E E E hnstone River P an				-	_	-	-	-	-		-					20	21	22	23
(N.S.W.) Eucalyptus maculata 7 8 9 10 11 12 12 13 14 15 15 16 17 18 19 20 20 21 21 Eucalyptus cladocalyx 8 9 10 11 12 13 14 15 15 16 17 18 19 20 20 21 21 grey Apharanthe philippensis 6 7 8 9 10 11 12 12 13 14 15 16 17 18 18 19 20 20 21 21 21 13 14 14 15 16 17 18 19 20 21	(N.S.W.) F f f f f f f f f f f f f f						T	-	-	-							18	19	20	21
Eucalyptus cladocalyx 8 9 10 11 12 13 14 15 16 17 18 19 20 21 21 grey Eucalyptus leucoxylorn 9 9 10 11 12 12 13 14 15 16 17 18 18 19 20 21 21 grey Aphananthe philippensis 6 7 8 9 10 11 12 12 13 14 15 16 17 18 18 19 20 21 17 18 8 9 10 10 11 12 12 13 14 14 15 16 17 17 18 19 20 21 21 13 14 15 16 17 17	rey white Siver B van van 11					_	Π	-	-	-				-			15	16	17	ł
Eucalyptus leucoxylon 9 9 10 11 12 12 13 14 15 16 17 18 18 19 20 21 21 grey Apharanthe philippensis 6 7 8 9 10 11 12 12 13 14 15 16 17 18 18 white Streblus brunonianus 6 7 8 9 10 10 11 12 12 13 14 14 15 16 17 18 18 white Streblus brunonianus 8 9 10 10 11 12 12 13 14 15 16 17 18 19 19 ohnstone River Backhousia bancroftii 6 6 7 8 9 10 11 12 13 14 15 16 17 18 19 19 iwan Tauga chinensis 6 7 8 9 10 11 12 13 14 15	grey E white Si ohnstone Rives B		-	-				-	-	-		-			•••		20	21	22	23
Apharanthe philippensis 6 7 8 9 10 10 11 12 12 13 14 14 15 16 17 18 18 Streblus brunonianus 8 9 9 10 10 11 12 12 13 14 14 15 16 17 17 18 Syn. Pseudomorus brunonianus 8 9 10 10 11 12 12 13 14 15 16 17 17 18 19 Backhousia bancroftii 6 6 7 8 9 10 11 12 13 13 14 15 16 17 18 19 Tsuga chinensis 7 8 9 10 11 11 12 13 14 15 16 17 18 19 18 19 18 19 17 18 18 19 16 17 18 19 17 18 19 10 10 11 12 13 14 <td>42 41:</td> <td></td> <td>-</td> <td>-</td> <td></td> <td></td> <td>-</td> <td></td> <td></td> <td>*</td> <td></td> <td></td> <td></td> <td></td> <td></td> <td></td> <td>20</td> <td>21</td> <td>21</td> <td>22</td>	4 2 4 1:		-	-			-			*							20	21	21	22
Streblus brunonianus 8 9 9 10 11 12 13 13 14 15 16 17 18 18 18 19 17 18 19 17 18 18 19 17 18 19 18 19 17 18 19 10 11 11 12 13 14 15 16 17 18 19 10 10 11 12 13 14 15 16 17 18 19 20 20 20 20 20 20 20 20 20 20 20 20 20	2 A F :	_					-	-		-		-					17	18	18	19
syn. Pseudomorus brunoniana Backhousia bancroftii 6 7 8 9 10 11 12 13 13 14 15 16 17 18 19 Backhousia bancroftii 6 7 8 9 10 11 11 12 13 13 14 15 16 17 18 19 Tsuga chinensis 7 8 8 9 10 11 12 13 13 14 15 16 17 18 18 19 Heritiera littoralis 6 7 8 8 9 10 11 12 13 14 15 16 17 18 18 19 Premna lignum-vitae 9 9 10 11 17 13 13 14 15 16 17 18 19 20	a (- :		-		-		,	-	-	-	-						17	17	18	19
Backhousia bancroftii 6 6 7 8 9 10 11 12 13 13 14 15 16 17 17 18 19 Tsuga chinensis 7 8 8 9 10 11 11 12 13 13 14 15 16 17 18 18 19 Heritiera littoratis 6 7 8 8 9 10 10 11 12 13 13 14 15 16 17 18 18 19 Premua lignum-vitae 9 9 10 11 11 12 13 14 15 16 17 18 18 19 20 <td< td=""><td>-</td><td>orus brunoniana</td><td></td><td></td><td></td><td></td><td></td><td></td><td></td><td></td><td></td><td></td><td></td><td></td><td></td><td></td><td></td><td></td><td></td><td></td></td<>	-	orus brunoniana																		
Taiwan Tawa Tsuga chinensis 7 8 8 9 10 11 12 13 14 15 16 17 18 18 19 New Guinea Heritiera litroralis 6 7 8 8 9 10 11 12 13 13 14 15 15 16 17 18 18 19 New Guinea Heritiera litroralis 6 7 8 8 9 10 11 12 13 13 14 15 16 17 18 18 19 20 20 20 Vellow Premua lignum-vitae 9 9 10 11 12 13 13 14 15 16 17 18 19 20 21 15 16 16 17		roftii (9							-	-					17	17	18	19	20
New Guinea Heritiera litroralis 6 7 8 8 9 10 11 12 13 14 15 15 16 17 18 18 18 19 20 20 10 11 12 13 13 14 15 15 16 17 18 18 20			80			_				-	T					17	18	18	19	20
, yellow Premna lignum-vitae 9 9 10 11 11 12 13 13 14 15 16 16 17 18 18 19 20 20 syn. Vitex lignum-vitae Anodopetalum biglandulosum 8 9 10 11 12 13 14 15 16 16 17 18 19 20 21 22 23		-							-	-	-	-	-			16	17	18	18	19
syn. Vitex lignum-vitae Anodopetalum biglandulosum 8 9 10 11 12 13 14 15 16 16 17 18 19 20 21 22 23					-						-			-		18	19	20	20	21
Anodopetalum biglandulosum 8 9 10 11 12 13 14 15 16 16 17 18 19 20 21 22 23		um-vitae																		
					-	-		-	4 1					-			22	22	23	24

Meter reading (%	Meter reading (% moisture content):	9	7	œ	9	11 0	-	2 13	14	15	16	17	18	16	20	21	22	23	24
Standard trade common name (AS 1148, 1971) (AS 02, 1970)) Trade reference name			*			•	Corrected		moisture		content		6 - ¹				1.	н 1
incensewood	Pseudocarapa nitidula svn. Amoora nitidula	6	6	10	10	1	2 13	2 13	13	14	14	15	16	16	17	17	18	19	61
ironbark, grey	Eucalyptus drepanophylla	9	10	[]]		يشر		-	-		18	19	20	21	22	23	24	24	25
ironbark. erev	Eucalvatus naniculata	٢	œ	-	0			-	-		2	1	8	0	2	15	3	~	PC
ironbark, red	Eucalvotus sideroxylon	10	11	• • •	12	i in Lim	4	•	•		2 2	6	202	5	22	22	12	40	4
ironbark, red, broad-leaved	Eucalyptus fibrosa subsp. fibrosa formerly E. siderophinia auctt.	10	11	12	3		4 15	16	16	17	18	19	50	21	52	52	23	24	52
ironbark, red, narrow-leaved	Eucalyptus crebra	٢	ø	9 1	0	1	2 13	14	14	15	16	17	18	19	20	21	22	23	24
	formerly E. racemosa auctt.					n.				** - - -				i i ru					
jarrah	Eucalyptus marginata	٢	œ	- 6	10	11 11	-	-		16	17	18	19	20	21	22	23	24	25
jelutong	Dyera costulata	œ	æ				2 12	13	14	15	16	1 2	13	18	19	20	21	21	22
kamarere (Fiji, plantation)	Eucalyptus deglupta	9	1	8		-	0 11	11	12	13	13	14	15	15	16	17	17	18	19
kamarere (New Guinea)	Eucalyptus deglupta	٢	8	6		10 II	Π		-	15	16	11	18	19	19		21	22	23
karri	Eucalyptus diversicolor	2	٢	00	9		1 12	13		14	15	16	17	18	18	19	20	21	22
kauceti	Kermadecia vitiensis	9	9	1						11	12	12	13	14	14	15	Į.	I	I
kauri, New Zealand	Agathis australis	8	6	10			-		-	14	14	15	16	16	11	17	18	18	19
kauri, Vanikoro	Agathis macrophylla	2	Ξ	12						15	16	16	17	17	18	18	18	19	19
kiso	Chisocheton schumannii	٢	00	90		-					× 12	13	14	14	15	15	16	I	
kwila (Fiji)	Intsia bijuga	5	8	6	0	10 11	I 12			14		16	17	18	18	19	20	21	21
kwila (Malaysia)	Intsia spp.	œ	6	0			-	- 		16	17	18	19	20	21	22	23	24	25
	principally I. palembanica															i.			
kwila (New Guinea)	Intsia bijuga	1	٢	œ	9 1	10 10		12	13	13	14	15	15	16	17	18	18	19	20
lacewood, yellow	Polyalthia oblongifolia	9	1	00	6	9 10	11 (11	12	13	14	14	15	16	16	17	18	19	19
laran	Anthocephalus chinensis	1	80	æ	_	0	11	12	13	14	14	15	16	17	17	18	18	19	19
	syn. A. cadamba																		
leatherwood	Eucryphia lucida syn. E. billardieri	20	6	10 1	10	11 13	2 13	14	15	15	16	17	18	19	20	20	21	22	23
lightwood	Acacia implexa	œ	6	9 1	10 1	11 11	12	12	13	14	14	15	16	16	17	18	18	19	19
macadamia	Macadamia praealta	6	6	10	0 1	1 12	2 12	13	13	14	14	15	16	16	17	18	18	19	19
														l					1

•

Meter reading (%	Meter reading (% moisture content):	ە	-	00	6	10	11	12	13	14	15	16	17	18	19 2	50	21	22 2	23 2	24
Standard trade common name (AS 1148, 1971) (AS 02, 1970)	e Trade reference name							8	Corrected		moisture content	con	tent							
mahogany. American	Swietenia macrophylla	∞	6	01	I	12	13	14	15	15	16	17	80	61	0	11	53		ē	24
mahogany, brush	Geissois benthamii	00	80	σ	10	10	11	11	12	12	13	4	4		15	[9]		17	8	20 _
mahogany, miva	Dysoxylum muelleri	9	10	II	12	12	13	7	15	15	16		18	1 8				1	2	6 0
mahogany, New Guinea	Dysoxylum spp.	œ	6	σ	10	11	12	12	13	14	15									2
mahogany, red	Eucalyptus resinifera	9	10	11	12	13	14	15	16	17	80	61	20		55	5	4	24		9
mahogany, rose	Dysoxylum fraseranum	90	6	0	01	11	12	17	2	14	14		2							2
mahogany, southem	Eucalyptus botryoides	5	æ	6	10	11		12	13	14	15		1							<u>.</u>
mahogany, white	Eucalyptus acmenioides	80	9	2	11	12	13	14	15	16	17		6				~~ ·		6 1	9
mako	Trichospermum richii	ŝ	ŝ	Q	5	00	80	9	10	11	11		<u>m</u>				و		<u> </u>	20
malas	Homalium foetidum	9	2	œ	6	9	10	11	12	12	13		15	12		~	80	- 61 61		2
malletwood	Rhodamnia argentea	9	~	00	6	10	10	11	12	13	13	4	S	12		~		1 20		0
malletwood, brown	Rhodannia trinervia	9	~	œ	ø	<u>с</u> ,	10	11	11	12	13	14	4	15	_	11	11	8		3
mango	Mangifera minor	9	2	1	ŝ	δ	10	10	11	12	12	13	4	15	5	9	17			5
mangosteen	Garcinia myrtifolia	٢	٢	80	9	10	10	11	12	12	13	4	IS	IS	_	1	17	<u>∞</u>	رية ا	20
mangrove, cedar	Xylocarpus australasicum	8	9	01	11	12	12	13	14	15	16	1	8	20	5	22	5	2	• • •	24
	syn. Carapa moluccensis																			
manikara	Manilkara kanosiensis	Ś	9	5	~	œ	9	6	10	11	12	2	13	4			ý		~	18
maniltoa (New Guinea)	Maniltoa psilogyne	1	~	œ	9	6	10	10	11	12	12	13	3		15	5	Ŷ	16 1	~	18
maniltoa (Fiji)	Maniltoa grandiflora, M. minor	٢	~	ŝ	9	σ	10	10	11	12	12	13	13	4		15	16	16		18
	and Cynometra insularis	,																		
maple, New Guinea	Flindersia pimenteliana	1	œ	6	10	11	12	13	14	15	16	11	80		61	8		22	53	24
maple, Queensland	Flindersia brayleyana	9	10	01	Π	12	13	14	15	16	17		<u>∞</u>	61			53			4
	and F. pimenteliana																			
maple, rose	Cryptocarya erythroxylon	5	80	00	9	10	10	11	12	12	<u> </u>	4	4	15					00	őľ
maple, scented	Flindersia laevicarpa	20	6	10	10	11	12	13	ŧ	15				-	20	5	57	22 2	ŝ	24
	var. <i>laevicarpa</i>												·							
maple, sugar	Acer saccharum	œ	9	10	10	11	11	12	13	13	4			Ś			00	8	a	20
mararie	Pseudoweinmannia lachnocarpa	6	10	11	11	12	13	14	14	15	2	17	18		19	8	51	21 2	2	23
	syn. Geissois lachnocarpa																			
marri	Eucalyptus calophylla	2	2	œ	6	6	10	11	11	12		13	4	Ś	Ś	16 1	5		18 1	19
masiratu	Degeneria vitiensis	9	5	80	ø	σ	10	11	11	12		5	4	15 1	9	9	~			6
matai	Podocarpus spicatus	œ	6	6	10	11	12	12	13	4	15		16 1		8	~	6	20 2		7
meranti, dark red (Malaysia)*	Shorea curtisii	80	6	10	11	12	13	14	15	16	5	8		20 2	1 2	5	4		1	1
* Data lace reliable due to insdemnate samning	dervate samhin o																			I

* Data less reliable due to inadequate sampling.

Meter reading (%	Meter reading (% moisture content):	0	~	∞	0	10		7	3 1	4	S I	6 17	18	19	5	5	22	3	Ś
Standard trade common name (AS 1148, 1971) (AS 02, 1970)	e Trade reference name							Con	Corrected	moisture	ture	content	ä						
meranti, dark red (Malaysia)* meranti, light red (Malaysia)* meranti, light red (Malaysia)* meranti, white (Indonesia)* messmate (immature) moustiquaire	Shorea pauciflora Shorea acuminata Shorea leprosula Shorea spp. Eucalyptus obliqua Eucalyptus obliqua Cryptocarya spp.	8 8 7 8 7 8 8	00000 <u>0</u>	000°0018	8 12 01 10 11 2	6 11 11 13	1 1 1 1 1 1 1 1 1 1 1 1 1 1 1 1 1 1 1 1	~~~~~~~~~~~~~~~~~~~~~~~~~~~~~~~~~~~~~~	2 2 4 4 4 1 2 1 8 1 2 7 1 8 1 1 1 1 1 1 1 1 1 1 1 1 1 1 1 1 1 1 1 1		9 20 6 17 6 17 3 14	21 21 18 18 18 18 18 18 18	P 233	234	2225228	1 1 2 2 3 2 1 1	23 - 1	52 57 1	66666
neuburgia	Neuburgia collina syn. N. corynocarpa and syn. Couthovia corynocarpa		6	10			2		4					-		7			
nutmeg (New Guinea) nutmeg (Fiji)	Myristica buchneriana and Horsfieldia irya Myristica castanaefolia, M. hypargyrea, M. chartacea, M. gillespieana	~ ~	4 6	× ×	6 6	01 01			5 3	3 14 3	1 14 15	1 15	12	12 18	18 18	1 18	19 20	20 20	5 5
oak, New Guinea oak, silky, northern oak, silky, southern oak, silky, white oak, tulip, blush	Castanopsis acuminatissima Cardwelia sublimis Stenocarpus salignus Grevillea robusta Stenocarpus sinuatus Argyrodendron actinophyllum subsp. actinophyllum syn. Tarrietia actinophylla	~~~~~	~ 80 80 ~ 80 80	∞∞⊙∞⊙⊙	o	999699			~~~~~~~	4 4 6 0 6 0 2 2 6 6 6 6 2 2 6 6 6 6	994644	17 17 18 18	18 15 15 15	16 16 16	20 12 12 12 12 12 12 12 12 12 12 12 12 12	21 20 20	22 18 18 18	22 19 18 18	22222
oak, tulip, brown cak, tulip, red	Argyrodendron trifoliolatum syn. Tarrietia argyrodendron Argyrodendron peralatum syn. Tarrietia argyrodendron	10	10	11 11	13	1 1 1	2 I 3		4 6	4 15 8 18	19	20	17 21	18 22	18	54 19	19	20	<u>к</u> к
obah	val. peruuu Eugenia spp.	9	7	30	90	9 1	•	10 11		2 12	13	14	15	15	16	17	17	18	19
* Data less reliable due to inadequate sampling.	lequate sampling.																		

Meter reading (% i	Meter reading (% moisture content):	v	~	œ	6	10	=	12 1	3	4	15 16	5 17	-	8 15	9 20	21	22	23	24
Standard trade common name (AS 1148, 1971) (AS 02, 1970)	Trade reference name							Con	Corrected		moisture	content	at a						
palaquium, Fiji palaquium, Solomon Is. papuacedrus	Palaquium hornei Palaquium spp. Papuacedrus papuanu:	7 S	00 00 0 0	و 10	9 8 11	01 8 11 8 11	19 21	11 1 1 1 1 1 1 1 1 1 1 1 1 1 1 1 1 1 1 1	2-4	12 1 11 1 15 1	13 14 12 13 16 17		1 15 1 15 1 19	16 15 20	5 16 5 16 0 21		1 17 1 18 2 23		
parinari, Fiji peppermint, broad-leaved nennermint narrow-leaved	Parinari insukarum Eucalyptus dives Eucalyptus australiana	` o ::: o	r 6 5	10 ⁸	6 = =	e <u>5</u> 5	0 ~ ~		2 2 4			4 15 8 19 8				23 19		322	385
persimmon, grey pine, Aleppo	Diospyros pentamera Pinus halepen sis	~ co o	2 ~ 2	:• =	:93	192			n (n) 44		14				-				
pine, black pine, bunya	Podocarpus amarus Araucaria bidwillii	0 0	10	8 =	6 7	22		1 2 1	N 4										
pine, Canary Island pine, Caribbean (immature)	Pinus canarien ais Pinus caribaea	80 V)	00 r	o , co	91	11		1 1 1											
pine, celery-top	Phyllocladus asplenifolius syn. P. rhomboidalis	8	6	10	10	1		1 61	. – . . –							19	50	21	
pine, cypress, northern	Callitris columellaris sens. lat. (= C. intratropica)	٢	8	6	10	1	12	12 1	3	4 I	5 16	5 17	. 17	18	3 19	50	21	21	52
pine, cypress, Rottnest Island pine, cypress, white	Callitris preissii subsp. preissi Callitris columellaris sent. lat. (= C almur)	o ∞	9	19,	11 01	11 12	6 6	1 1	5 4	ve v o	16 17 16 17	7 18	19	20	0 21	21	52	53	24 24 24
pine, hoop pine, Huon nine, kauri	Araucaria cunninghamii Dacrydium franklinii Asathis rohmeetonii	0 0 0	000	191	11	222	613	4 6 4	v 4 v	16 1 15 1	16 17 15 16 17 18	7 18 5 17	18	20	12	3 5 5 7 7 7 7 7 7 7 7 7 7 7 7 7 7 7 7 7	525	21	425
pine, King William pine, klinki	Athrotaxis selaginoides Araucaria hunsteinii svn A klinkii	0.0	65	: <u>0</u> %) 4 M										
pine, loblolly (Qld.) pine, loblolly (immature)	Pinus taeda Pinus taeda	00 V)	م مح	<u>م</u> م	01 0	==	12									1 22	1 33	- 24	87 ·
pine, maritime pine, Parana	Pinus pinaster Araucaria aneustifolia	6 V	10	11 8	9 12			40	1 0 15				13						
pine, radiata (N.Z.) (immature) pine, radiata (S.A.)		000	10	° = =	9 1	2 2	20	<u>6</u> 4	4 5	16 1	17 18 17 18	61 61		57	5 23	24	5 5 5	27	
pine, radiata (Vic.) pine, slash (Qld.)	Pinus radiata Pinus elliottii	8 ٢	<u>ه م</u>	9	101	11	5 3		v 4										26

Meter reading (%	Meter reading (% moisture content):	9	٢	80	9	9	11	12	13 1	4	15 1	16 1	7 18	٦	9 20	21	22	33	24
Standard trade common name (AS 1148, 1971) (AS 02, 1970)	Trade reference name							Con	Corrected		moisture	content	ent	Ì					
pine, slash (immature) pine, stone pine, sugar (imported) pine, white. New Zealand	Pinus elliottii Pinus pinea Pinus lambertiana Dacrocomus docrodioides	8 C 1	r 6 8 1	8095	6 I Q C	9212	13	113	14	115 1 116 1 115 1	17 1 16 1 16 1 16 1	18 20 17 18 17 18 17 18	0 21 8 19 8 20	20 21 22 23 25 25 25 25 25 25 25 25 25 25 25 25 25	24 0 21 22 10 21 23	232 -	1 2 3	24	1 2 2 2
pittosporum (Tas.) planchonella, Fiji planchonella, New Guinea	syn. Podoærpus dacrydioides Pittosporum bicolor Planchonella vitiensis Planchonella kaernbachiana	310	0-10	r 20 r	<u> </u>				• • •									9.	
planchonella, New Guinea planchonella, Solomon Is. planchonia	Planchonella torricellensis Planchonella thy: soidea Planchonia papuara and P. timorensis	すらて	~~~	တက္က	910	01	8 % 1		66 <u>7</u>	•	-04		5 I 2 5 I 2 5 I 2			116			
pleiogynium podocarp, Fiji podocarp, red poplar, pinķ	Pleiogynium timorense Podoærpus nerüfolius Decussocærpus vitiensis syn. Podocærpus vitiensis Euroschinus falcata var. falcata	00 00 00 00	∞	<u>660</u> 6	6 <u>11</u> 0	10 17 19	11 13 21	13 13 12 13 13 13 13 13 13 13 13 13 13 13 13 13		12 1 14 1 15 1: 13 1:	~~~~~~~~~~~~~~~~~~~~~~~~~~~~~~~~~~~~~~	13 14 16 17 17 18 14 15	and and unit and	5 15 9 19 6 17 6 17	17 20	51 21 18 18	5 3 5 6	£ 778	27 28 28
quandong, silver quandong, Solomon Is. qumu	Elaeocarpus grandis Elaeocarpus sphaericus A cacia richii	~ ~ ~	101	00 Q 20	010	0 0 0	9 • 9	303	101			414	4 15 4 15 14	~~~~~~	6 16 6 17 6 17	1161	128	118	61 81 61
raintree ramin, Fiji ramin, Sarawak redwood rosarosa rosarosa rosewood, New Guinca sasauira	Samanea saman Gonystylus punctatus Gonystylus spp. Sequoia sempervirens Heritiera ornithocephala Pterocarpus indicus Dysoxylum quercifolium syn. D. pilosum	@ @ @ @ @ 	110001000	~ 6 & Q 6 & ~	7 01 0 0 0 0 8 8 8 8 9 9 9 0 0 1 0 0 1 0 0 1 0 0 1 0 0 0 0 0	8 9 9 1 9 6 6	101111 101111 101111 101111 1011111 1011111 101111 10111111	0012112 <i>°</i>	0004m	0 * * * * * * * * * * * * * * * * * * *	10 11 14 15 16 16 16 13 13 13 13		1 12 2 2 2 16 2 16 2 16 2 16 2 16 2 16	1 2 1 2 2 2 2 2 2 2 2 2 2 2 2 2 2 2 2 2	11 12 13 13 14	113 19	111111111111111111111111111111111111111	18120	19123
sassafras sassafras, socket	Doryphora sassafras Daphnandra micrantha	90	00	6	10	10	11	12 1	3 1	ŝ	14 15	5 16		6 17	18	18	19	20	21

Substrate frage (arrowned) many (\$\$1143, 1971) (\$\$16, 02, 1970) Tade reference and antimation (\$\$1143, 1971) (\$\$16, 02, 1971) Tade reference and antimation (\$\$1143, 1971) (\$\$16, 02, 1971) Tade reference and antimation (\$\$1143, 1971) (\$\$16, 02, 1971) Description (\$\$171, 181, 1912) (\$\$171, 181, 1912) (\$\$121, 1912) (\$		wowi iconside ('w inning a ministri):	9	~	00	6	10		2	3 1	4 IS	16	11	18	19	20	21	23	33	ই
• outhern Atteroperar moschatur 9 10 11 12 13 14 15 16 17 18 19 20 gev Expension bunches 5 6 7 8 9 10 11 12 13 14 15 16 17 18 9 20 Rev Guinea Syzygum burthermun 6 7 8 9 10 11 12 13 14 15 16 17 18 9 20 21 22 23 24 15 16 17 18 19 20 21 22 23 24 15 16 17 18 19 20 21 22 23 24 13 15 16 17 18 13 15 15 15 16 17 17 18 18 16 17 17 18 16 17 17 18 16	Standard trade common name (AS 1148, 1971) (AS 02, 1970)	-					1		Corre	cted	mois		Sonte							
grey Exercise frameworker 7 8 9 10 11 12 13 14 15 16 17 18 15 16 17 18 15 15 16 17 18 15 16 17 17 18 18 19 17 17 18 16 17 17 18 16 17 17 18 16 17 17 18 18 19 10 11 12 13 14 <th>sassafras, southern satinash, blush</th> <th>Atherosperma moschatum Eusenia hemilamma</th> <th>6 s</th> <th>- 6 v</th> <th></th> <th></th> <th></th> <th></th> <th></th> <th></th> <th></th> <th>51</th> <th>91</th> <th>11</th> <th></th> <th>1</th> <th>-</th> <th>5</th> <th>85</th> <th>5</th>	sassafras, southern satinash, blush	Atherosperma moschatum Eusenia hemilamma	6 s	- 6 v								51	91	11		1	-	5	85	5
New Guines Synglam barinemum 6 7 8 8 9 10 11 12 13 14 15 16 17 18 Cose Equent Equent Providiant 6 7 8 8 9 10 11 12 13 14 15 16 17 18 Synople kills 6 7 8 9 10 11 12 13 14 15 16 17 18 19 20 21 23 24 15 16 17 18 19 20 21 23 24 15 16 17 18 13 14 15 16 17 18 Author Column 6 7 8 9 10 11 12 13 14 15 16 17 17 Modoplaner Schizometa 5 6 7 8 9 10	satinash. grev	Eurenia austavioides) oc			-		-			-	1 - M 1 - M					3.5	3 6	4 (4 (
Cose Superior function 6 7 7 8 9 10 11 12 13 14 15 16 17 18 15 16 17 18 15 16 17 18 16 17 18 16 17 18 16 17 18 16 17 18 16 17 18 16 17 18 16 17 18 16 17 18 16 17 18 16	satinash, New Guinea	Syzygium bueffneranum	. vo	~		-		•	•		4 —			ì						3 2
The product of the second state 6 7 8 9 10 11 12 13 14 15 16 17 18 19 20 12 22 23 24 44 15 16 17 18 19 20 11 12 13 14 15 16 17 18 19 20 11 12 13 14 15 16 17 18 19 20 11 12 13 14 15 16 17 18 19 20 21 23 23 24 15 16 17 18 19 20 21 23 23 24 17 18 18 19 20 21 23 23 24 18 18 19 20 21 23 23 23 23 23 23 23 23 23 23 23 23 23 23 23	satinash, rose	Eugenia francisti	9	~				-	4		• -			1				9)
The phebalium guameum 7 8 9 10 11 12 13 14 15 16 17 18 19 20 21 22 23 24 d, ultip Rhodosphare modentem 9 10 11 12 13 14 15 16 17 18 19 20 21 23 23 24 at, New Guines Syn. S. Forbunds 6 7 8 9 10 11 12 13 14 15 16 17 17 18 18 10 11 12 13 14 15 16 17 17 14 15 16 17 17 w. S. forbunds 5 6 7 8 9 10 11 12 13 14 15 16 17 17 w. S. forbunds 5 7 7 8 9 10 11 12 13 14	satinay	Syncarpia hilli	9	٢		-	-	-	-				i . 🚝	18				12	23	24
I, green Geiven micriois 9 10 11 12 13 14 15 15 16 17 18 18 19 20 21 22 23 24 24 11 12 13 14 15 15 16 17 18 18 19 20 21 22 23 24 rth, New Guines Schtomera serrata 7 8 9 10 11 12 13 14 15 16 17 18 19 20 21 22 23 24 24 15 16 17 18 16 17 18 18 19 17 18 18 19 17 17 17 17 17 17 17 17 17 17 11 12 13 14 15 16 17 17 17 17 17 17 18 16 17 17 18<	satinbox	Phebalium squameum	٢	8			teres.	-	-					61				3	24	25
d, ulip Rhodospharer rhodentheme 8 9 10 11 12 13 14 15 16 17 18 19 20 21 22 23 24 ris, New Guinea Readyphare aronaghiba 6 7 8 9 10 11 12 13 14 15 16 17 18 19 20 21 22 23 24 15 16 17 18 19 20 21 23 24 15 16 17 18 19 20 21 23 24 15 16 17 18 18 19 20 21 23 24 17 17 19 10 11 11 12 13 14 15 16 17 17 10 10 11 12 13 14 15 16 17 17 18 16 17 17 10 11 12	satinheart, green	Geijera zalicifolia	9	6		-	-	-			-			SI				1	- 1	
K Eucolyptus aromaphics 6 7 8 9 10 11 12 13 14 15 16 17 18 18 ris, New Guines Syn. S. forbunds 5 6 7 8 9 10 11 12 13 14 15 - 2 2 2 1 syn. S. forbunds 5 6 7 8 9 10 11 12 13 14 15 16 17 18 19 wn. S. forbunds 7 8 9 10 11 12 13 14 15 16 17 17 write: Caturing forme 8 9 10 11 12 13 14 15 16 17 17 write: Caturing protocol 9 9 10 11 12 13 14 15 16 17 17 write: Caturing protocol	stinwood, tulip	Rhodosphaera rhodanthema	80	6		-			-		-			20				7	25	26
rist, New Guinea Schizomeria servata 7 8 9 10 11 12 13 14 15 16 17 18 19 20 21 rist, New Guinea servata 5 6 7 8 9 10 11 12 13 14 15 16 17 18 19 20 21 17 beach, Fijl Canuarine app. 7 8 9 10 11 11 12 13 14 15 16 17 17 teer Canuarine app. 9 9 10 11 11 12 13 14 15 16 17 17 teel Palequium galactoxylum 5 6 7 7 8 9 10 11 12 13 14 15 16 17 17 teed Palequium galactoxylum 5 6 7 7 8 9 10<	scentbark	Eucalyptus aromaphloia	9	~			Ä		-1			-	16	16				8	18	6
Rink, Solomon Is. Syn. S. forbundation 5 6 7 8 9 10 11 12 13 13 14 15 16 17 17 beach, Fiji Canuarine app. 7 8 9 10 11 12 13 14 15 16 17 18 18 19 tiver Canuarine app. 7 8 9 10 11 12 13 14 15 16 17 18 18 19 tiver Canuarine cuming/annian 8 9 10 11 12 13 14 15 16 17 18 18 19 19 19 19 10 11 11 12 13 14 15 16 17 17 18 18 19 10 11 11 12 13 14 15 16 17 17 16 17 17 18 19 10 11 11 12 13 14 15 <th16< th=""> 17 17<td>schizomeria, New Guinea</td><td>Schizomeria serrata</td><td>٢</td><td>8</td><td></td><td></td><td></td><td></td><td></td><td>1</td><td>15</td><td>-</td><td>1</td><td>11</td><td>18</td><td>61</td><td></td><td>57</td><td>22</td><td>3</td></th16<>	schizomeria, New Guinea	Schizomeria serrata	٢	8						1	15	-	1	11	18	61		57	22	3
init. Solomon Is. Schizomete servate 5 6 7 8 9 10 11 12 13 14 15 16 17 17 beach, Fiji Catauring app. Torbinida 5 6 7 8 9 10 11 12 13 14 15 16 17 17 tive: Catauring aprile Particip and 9 9 10 11 12 13 14 15 16 17 17 tive: Catauring protem 9 9 10 11 12 13 14 15 16 17 17 tive: Catauring protem 9 9 10 11 12 13 14 15 16 17 17 total Catauring proteon 9 9 10 11 12 13 14 15 16 17 17 total Catauring proteon 9 9 10 11 12 13 14 15 16 17		syn. S. floribunde																		
beach, Figi Desch, Figi Syn. 3, portunate ore Canarine grounds 7 8 9 10 11 12 13 14 15 16 17 17 tive Canarine connegation 9 9 10 11 12 13 14 15 16 17 18 18 19 Western Canarine forulos 9 9 10 11 12 13 14 15 16 17 18 18 19 Western Canarine forulos 9 9 10 11 12 13 14 15 16 17 17 Western Canarine forulos 9 9 10 11 12 12 13 14 15 16 17 17 Polly Polly 11 12 12 13 14 15 16 17 17 18 16 17 17 18	schizomeria, Solomon Is.	Schizomeria serrata	Ś	9	9			-	-	÷							15	I	1	, F
Desch, Fqi Canarina spp. 7 8 9 10 11 12 13 14 15 16 17 18 18 19 river Canarina canninghamina 7 8 9 10 11 12 13 14 15 16 17 18 18 19 Wester Canarina contibate 9 9 10 11 12 13 14 15 15 16 17 17 Wester Canarina formeway oblata 9 9 10 11 12 13 14 14 15 16 17 17 Polly Canarina palactoxylum 5 6 7 7 8 9 10 11 12 13 14 15 16 17 17 Polly Polly Polly 17 18 9 10 11 12 13 14 15 16 17 17 <td></td> <td>syn. 3. Jeorinunae</td> <td>I</td> <td></td>		syn. 3. Jeorinunae	I																	
Tive: Canarina cunninghamina 8 9 10 11 12 12 13 14 14 15 16 17 18 18 Ose Canarina cunninghamina 8 9 10 11 11 12 13 14 15 16 17 18 18 Western Australian Casuarina foruloa: 9 9 10 11 11 12 13 14 15 15 16 17 18 18 19 Nouly Cappacarya 9 9 10 11 11 12 13 14 15 16 17 17 red Papeivient 9 10 11 12 12 13 14 15 16 17 17 vect Papeivient 6 7 7 8 9 10 11 12 13 14 15 16 17 18 19	she-oak, beach, Fiji	Casuarina spp.	-			-	-				-	15	16	16	17	18	89 1	61	20	21
Obset Casuarina forulose 9 10 11 12 13 14 15 15 16 17 18 18 Wettern Autralian Casuarina frazenae 9 9 10 11 12 13 14 15 16 17 18 18 Wettern Autralian Casuarina frazenae 9 9 10 11 12 12 13 14 15 16 17 18 18 Polly Polly Polly 11 12 12 13 14 15 16 17 18 19 20	sheoak, river	Casuarina cunninghamiana	8		•	-	-	-		-	-	14	14	15	16	16	17	17	18	19
Western AustralianCasuarine fraterand9910111212131415161717 1 oblyCyptocarys oblata9991011111212131415161717 1 redPhaquium galactoxylum56778910111212131415161717 1 silverFlindersia acuminata99101112121314151617181920 20 10 111212131415161718192020 10 11 1212131415161718192020 10 11 1212131415161718192020 10 11 12131415161718192020 10 11 12131314151617181920 10 11 12131314151617181920 10 11 12131415161718192020 10 11 12131415161718192020 <t< td=""><td>sheoak, rose</td><td>Casuarina torulose</td><td>6</td><td>_</td><td>- •</td><td>-</td><td></td><td></td><td>-</td><td>-</td><td>-</td><td>15</td><td>15</td><td>16</td><td>16</td><td>17</td><td>18</td><td>18</td><td>19</td><td>19</td></t<>	sheoak, rose	Casuarina torulose	6	_	- •	-			-	-	-	15	15	16	16	17	18	18	19	19
, bolly Cyptocarya oblata 9 9 10 11 12 12 13 14 15 16 17 17 , red Palquium galactoxylum 5 6 7 7 8 9 10 11 12 12 13 14 15 16 17 18 19 20 20 , silver Flindersia acuminata 9 9 10 11 12 13 14 15 16 17 18 19 20 20 , silver Hindersia acuminata 9 9 10 11 12 13 14 15 16 17 18 19 20 20 20 , tice Allanthus prekelii 6 7 8 9 10 11 12 13 14 15 16 17 17 18 19 20 20 ite Ailanthus prekelii 7 7 8 9 10 11 12 13 14 15 16 17	sheoak, Western Australian	Casuarino fraserano	¢,	•		-	-		-		-	15	16	16	17	18	18	19	20	20
, redPakquium galactoxylum56778910111212131415161718, silverFlindersia acuminata9910111213141516171819202020, silverFlindersia acuminata9910111213141516171819202020, titeAlianthus triphysa89101011121314151617181920 <th< td=""><td>uilkwood, bolly</td><td>Cryptocarya oblata</td><td>ð</td><td></td><td>0</td><td>II</td><td></td><td></td><td></td><td></td><td></td><td>14</td><td>1.5</td><td>15</td><td>16</td><td>16</td><td>17</td><td>17</td><td>8</td><td>18</td></th<>	uilkwood, bolly	Cryptocarya oblata	ð		0	II						14	1.5	15	16	16	17	17	8	18
, silversyn. Lucuma galactoxylon, silverFlindersia acuminata991011121314151617171819iteAlianthus peekeli6789101011121314151617171819iteAlianthus triphysa89101011121314151617171819iteAlianthus triphysa8910101112131415161717181920syn. A. imberbifbra89101112131415161717181920Storates spp. including S. forbesti77891011121213141516171718Storates spp. including S. forbesti77891011121213141516171718Storates spp.7891011121213141516171718Storates spp.7891011121213141516171718Storatis divid.7891011121213141415<	silkwood, red	Palaquium galactoxylum	Ś		٢	-	-	÷.			-			14	4		16	17	17	8
, silver Flindersia acuminata 9 9 10 11 12 12 13 14 15 16 17 18 19 20 20 ite Ailanthus prekelii 6 7 8 9 10 11 12 13 14 15 16 17 18 19 20 20 ite Ailanthus triphysa 8 9 10 11 12 13 14 15 16 17 18 19 20 20 20 syn. A. imberbiflora 8 9 10 11 12 13 14 15 16 17 18 19 20 20 20 syn. A. imberbiflora 6 7 7 8 9 10 11 12 13 14 15 16 17 17 18 19 20 20 20 20 20 20 20 20 20 20 20 20 20 21 17 18 19 19 10 <td></td> <td>syn. Lucuma galactoxylon</td> <td></td>		syn. Lucuma galactoxylon																		
ite Atlanthus peekelii 6 7 8 9 10 11 12 13 14 15 16 17 18 19 19 20 ite Ailanthus triphysa 8 9 10 11 12 13 14 15 16 17 18 19 20 syn. A. imberbiflora syn. A. imberbiflora 8 9 10 11 12 13 14 15 16 17 18 19 20 syn. A. imberbiflora 5 7 8 9 10 11 12 13 14 15 16 17 17 18 20 Spondias ducis 6 7 7 8 9 10 11 12 13 14 15 16 17 17 18 19 20 Tika (Vic.) Picea spp. including S. forbestif 7 7 8 9 10 11 12 13 14 15 16 17 18 19 20 21 2	silkwood, silver	Flindersia acuminata	6	6		-	-		-		-		17	18	18	19	20	8	21	22
iteAllenthus triphyse89101011121314151617181920syn. A. imberbifloresyn. A. imberbifloresyn. A. imberbiflore891011121314151617181920Stoared spp. including S. forbesti7789101112121314151617181920Stoared spp. including S. forbesti7789101112121314151617181920Stoared spp.Picea spp.789101112121314151617181920Starculia vitiensis67789101112121314151516New GuineaSterculia vitiensis67789101112121314151516Sterculia vitiensis6778910111212131415151516New GuineaSterculia vitiensis67789101111121314151516New Guineasyn. S. shillinglawii8910111112131415 <td>siris, white</td> <td>Ailanthus peekelü</td> <td>9</td> <td>-</td> <td></td> <td>-</td> <td>-</td> <td></td> <td></td> <td></td> <td></td> <td>-</td> <td>15</td> <td>16</td> <td>17</td> <td>17</td> <td>8</td> <td>19</td> <td>20</td> <td>21</td>	siris, white	Ailanthus peekelü	9	-		-	-					-	15	16	17	17	8	19	20	21
syn. A. innocrouporesyn. A. innocrouporeStoared spp. including S. forbesti7789101112131415161717181Canada)Stoordias dulcis67789101112131415161717181910Stoordias dulcis677899101112131414151617181910Nada)Picea sipp.78991011121213141415121314141515161Nika (Vic.)Picea sirchensis67789910101112121314141515161New GuineaSterculia vitiensis6778910101111121314141515161New GuineaSterculia conventzii667789101011111213141515161New GuineaSterculia vitiensis6677891010111112131415151611111121314151516	siris, white	Ailanthus triphysa	00	6	_	T	-	-			-	-	16	17	18	19	19	20	21	55
Sloarea spp. including S. forbesti7789101112121314151617181Canada)Spondias dulcis677891011121314151617181920Canada)Picea sip.5789101112121314151617181910Spondias dulcis6778910111212131414151617181910NamePicea sirchensis78910111214151617181910New GuineaSterculia vitiensis67789101112121314141515161New GuineaSterculia vitiensis6778910101111121314141515161New GuineaSterculia vitiensis66778910101111121314141515161New GuineaSterculia vitiensis66778910101111121314141515161New Guinea<		syn. A. <i>imoeroifiora</i>																		
Spondias dulcis 6 7 7 8 9 10 11 12 13 14 15 16 17 18 1 Janda) Picea spp. 7 8 9 10 11 12 13 14 15 16 17 18 19 1 Jika Vic.) Picea sitchensis 7 8 9 10 11 12 14 15 16 17 18 19 1 Fiji Sterculia vitiensis 6 7 7 8 9 10 10 11 12 14 15 15 16 1 18 19 20 21 22 -	sloanea	Sloanea spp. including S. forbesti	~	~		-	Ξ	1	-		14	15	16	17	17	18	19	20	21	21
Picea spp. 7 8 9 9 10 11 12 12 13 14 15 16 17 18 19 1 Picea sitchensis 7 8 9 10 11 12 14 15 16 17 18 19 20 21 22 -	spondias	Spondias dulcis	9	~				-		-	13	13	14	15	16	17	17	8	19	20
Picea sitchentis 7 8 9 10 11 12 14 15 16 17 18 19 20 21 22 -	spruce (Canada)	Picea spp.	٢	80		_				-		14	15	16	16	17	18	6	19	202
Sterculia vitiensis 6 7 7 8 9 10 11 12 13 14 15 15 16 1 nea Sterculia conventzii 6 6 7 8 9 10 10 11 11 12 13 14 15 15 16 1 nea Sterculia conventzii 6 6 7 8 8 9 10 10 11 11 12 13 14 15 15 16 1 syn. S. shillinglawii 8 9 10 11 12 13 14 15 15 16 1 Eucolyptus capitellata 8 9 10 11 12 13 14 15 19 19 20 21 22 2	spruce, Sitka (Vic.)	Picea sitchensis	٢	8	-		-		-1	-		18		20	21	22		1	1	} +
nea Sterculia conventzii 6 6 7 8 8 9 10 10 11 11 12 13 13 14 15 15 16 1 syn. S. shillinglawii 8 9 10 11 11 12 13 14 15 16 17 18 19 19 20 21 22 2 Eucalyptus capitellata 8 9 10 11 11 12 13 14 15 16 17 18 19 19 20 21 22 2	sterculia, Fiji	Sterculia vitiensis	9	1			-					12		14	14	15	15	16	17	ł
syn. S. shilinglawii Eucalyptus capitellata 8 9 10 11 11 12 13 14 15 16 17 18 19 19 20 21 22 2	sterculia, New Guinea	Sterculia conventzii	9	9						-		12		13	14	15	15	16	17	ł
Eucolyptus capitellata 8 9 10 11 11 12 13 14 15 16 17 18 19 19 20 21 22 2		syn. S. shillinglawii																	ŀ	
	stringybark, brown	Eucalyptus capitellata	80	-		-		-	-	-						20	21	22		24

Meter reading (%	Meter reading (% moisture content):	•	~	∞	6	10		7	9	4 15	91	11	18	6	8	5	22	23	2
Standard trade common name (AS 1148, 1971) (AS 02, 1970)	Trade reference name							E9	Corrected		moisture	content	at						
stringybark, Darwin stringybark, yellow sycamore, silver sycamore, silver	Eucalyptus tetrodonta Eucalyptus muellerana Ceratopetalum succirubrum Cryptocarya glaucescens	r 01 8 6	8 <u>-</u> 6 6	8 21 9 10	6 6 0 0	0411		1111	m no m	4000	8 7 7 8 7 8 7 8 7 8 7 8 7 8 7 8 7 8 7 8	19 19 19	17 20 16 16	18 16 16	212	22 178 178	21 23 18 18	19 19 19	25 25 19
tallowwood taun (New Guinea)	Eucalyptus microcorys Pometia tomentosa and P. pinnata	`0 0 0	r 6	8 0 <u>1</u>	6 <u>-</u>	10	3	5 F	нн Фл	4 15 7 18	16	17	18	19	2 2	21	22	23	24
taun (Solomon Is.) tawa terminalia hrown (New Guinea)	4 4 F	6 0		- 01									-	16		17	18	19	18
terminalia, brown (New Ounlea) terminalia, brown (Solomon Is.) terminalia, yellow (New Guinea) terminalia, vellow (Solomon Is.)	• -	0 v v v			xo r- xo r												50 <u>1</u> 20	512	53 <mark>18</mark> 53
terminalia (New Guinea) tetrameles tingle, red tingle, yellow totara	Terminalia Tetrameles Eucalyptus Eucalyptus Podomenus	, , , , , , , , , , , , , , , , , , ,			- 0 8 1 1 C									533 <u>6</u> 65	867728 867728	112 128	56186	16 16 16 16 16 16 16 16 16 16 16 16 16 1	5 6 6 6 8
touriga, red tristiropsis, New Guinea tuart tulipwood turpentine	Syncarpus toura Catophyllum costatum Tristiropsis canarioides Eucalyptus gomphocephala Harpullia pendula Syncarpia glomutifera syn. S. laurifolia	د <u>ت</u> هو <i>ود</i> _	° <u>–</u> ∞ • • • ∞		00000				N N W 4 4 4 1 1 1 1 1 1 1 1 1 1 1 1 1 1 1 1 1	404393	1166114	18 16 17 18	961261				18 23 23 23 23 23 23	22 20 20 23 24 25 25 25 25 25 25 25 25 25 25 25 25 25	2 3 3 5 7 7 3 7 3 7 3 7 3 7 3 7 3 7 3 7 3
vaivai-ni-veikau vitex, New Guinea vuga	Serianthes myriadenia Vitex cofassus Metrosideros collina vars. vitiensis, glaberrima, villosa	922	c~ 00 00	co co -1		e 01 9 11 9 11 01	0120		1 11 12 13	141	12 13 13	13 16 13	414	14 18 14	15 18 15	16 19 16	16 20 16	21	18
vutu walnut, blush	Barringtonia edulis Beilschmiedia obtusifolia	9 1	0 7			7 8		3 14	14 10	11 12	11 16	12 16	12	13 18	- 18	+ 61	- 61	50	- 21

	Meter reading (% moisture content):	noisture content):	9	-	00	9	0	11	12	1 3	+	12	16		18	9	20 2		22 27	24
ut, New Guinea Dracontometum sp 6 7 8 9 10 11 12 13 14 15 16 17 18 19 ut, Queensland Endiandra palmerstonii 7 9 10 11 12 13 14 15 16 17 18 19 ut, visite Cryptocarya obousta 8 9 10 11 12 13 14 15 16 17 18 19 ut, yellow Belichmiedus baroofii 6 7 8 9 10 11 12 13 14 15 16 17 18 0:0 Nut. Eucolyptus variation 9 10 11 12 13 14 15 16 17 18 0:0 Nut. Eucolyptus variation 9 10 11 12 13 14 15 16 17 18 ut, koty Accid genbau Supout	Standard trade common name AS 1148, 1971) (AS O2, 1970)	Trade reference name					;		3	recter		isture		tent						
ut, rose Endiandra discolor 4 5 6 7 8 9 10 11 12 13 14 15 14 15 14 15 14 15 14 15 14 15 14 15 15 14 15 16 17 18 19 10 11 12 13 14 15 15 14 15 15 14 15 15 16 17 18 19 10 11 12 13 14 15 15 16 17 18 19 10 11 12 13 14 15 16 17 18 16 16 17 18 19 10 11 12 13 14 15 16 17 18 16 16 17 18 14 15 16 17 18 14 15 16 17 18 14 15 16 17 18 14 15 16 17 18 16 17 18	đ	Dracontomelum spp. Endiendra ralmerstonii	40	~ 0	8 <u>c</u>	= ہ	35	==	12		44	5	voa	-0	10	800	9 4	0	(' C	
ut, white Cyptocarya obosta 8 9 10 11 12 13 14 15 14 15 15 14 15 15 14 15 15 16 17 18 19 loo still Elacchiptus wandoo 9 10 11 12 13 14 15 15 14 15 15 14 15 15 16 17 18 19 loo still Ecoloptus wandoo 9 10 11 12 13 14 15 16 17 18 19 lobutt Ecoloptus barg/olic 9 10 11 12 13 14 15 16 16 17 18 lybutt Eucalyptus barg/olic 9 10 11 12 13 14 15 16 17 18 lybutt Eucalyptus forg/olic 9 10 11 12 13 14 15 16 17 asi I * Syzygium fulue Syzygium value 5		Endiandra discolor	- 4	ŝ	9 0	"	; œ	, o	10	, o	, 	- 14		\ 4	-		2	• •		6 7 7 7 7 7 7 7
ut, yellow Beilschmiedie bencrofti 6 7 8 9 10 11 12 12 13 14 15 16 17 18 19 too syn. Ereduncarva: bear 5 10 11 12 13 14 15 16 17 18 19 e, aliver Erealyptus wandoo 9 10 11 12 13 14 15 15 16 17 18 19 e, aliver Accia genuicarva: 8 9 10 11 12 13 14 15 16 17 18 yout Eucalyptus boggloia 9 10 11 12 13 14 15 16 17 18 and D. nichulum var. $additican 8 9 10 11 12 13 14 15 16 17 18 and D. nichulum var. additican 5 6 7 $		Cryptocarya obovata	œ	6	9	10	11	11	12			4	4	5		6	~	- 00	i –	
Ioo Eucalyptus wandoo 9 10 11 12 13 14 15 16 17 18 19 e, hickory Accela penninervis 8 9 10 11 12 13 14 14 15 16 17 18 ybutt Eucalyptus longiplis Is 13 14 15 15 16 17 18 ybutt Eucalyptus longiplis 9 10 11 12 13 14 15 16 17 18 ybutt Eucalyptus longiplis 9 10 11 12 13 14 15 16 17 18 yail Eucalyptus longiplis 9 10 11 12 13 14 15 16 17 18 yail [* Syzgium effuam 6 7 8 9 10 11 12 13 14 15 16 17 18 18 <t< th=""><td></td><td>Beilschmiedie bancroftij</td><td>9</td><td>1</td><td>80</td><td>30</td><td>9</td><td>10</td><td>10</td><td></td><td>3</td><td>2</td><td>en.</td><td>4</td><td></td><td>5 1</td><td>v</td><td>~</td><td>T</td><td></td></t<>		Beilschmiedie bancroftij	9	1	80	30	9	10	10		3	2	en.	4		5 1	v	~	T	
e, hickory syn. E. redunca var. eta e, silver Accele peninervit 8 9 10 11 12 13 14 15 16 15 le, silver Accele peninervit 8 9 10 11 12 13 14 15 16 17 18 1 le, silver Accele peninervit 8 9 10 11 12 13 14 15 16 17 18 1 Accele peninervit 8 9 10 11 12 13 14 15 16 17 18 14 15 16 17 18 14 15 16 17 18 14 15 16 17 18 14 15 16 17 18 16 17 18 16 17 18 16 17 18 16 17 18 16 17 18 16 17 18 16 11 12 13 14 15 16 17 18 16 <th< th=""><td></td><td>Eucalyptus wandoo</td><td>6</td><td>10</td><td>11</td><td>12</td><td>13</td><td>14</td><td>15</td><td>9</td><td>9</td><td></td><td>80</td><td>6</td><td></td><td></td><td>3</td><td>ŝ</td><td>3</td><td></td></th<>		Eucalyptus wandoo	6	10	11	12	13	14	15	9	9		80	6			3	ŝ	3	
e, hickory Accele penninervis 8 9 10 11 12 13 14 15 16 17 18 ybutt Eucolyptus borgiolar 9 10 11 12 13 14 15 16 17 18 1 ybutt Eucolyptus borgiolar 9 10 11 12 13 14 15 16 17 18 1 yasi P 9 10 11 12 13 14 15 16 17 18 14 15 16 17 18 14 15 16 17 18 14 15 16 17 18 14 15 16 17 18 14 15 16 17 18 14 15 16 17 18 14 15 16 17 18 14 15 16 17 18 14 15 16 17 18 <td></td> <td>syn. E. redunca var. elata</td> <td></td>		syn. E. redunca var. elata																		
e, silver Acacia dealbata 8 9 10 11 12 13 14 15 16 17 18 1 Jybutt Eucalyptus bragiolia 9 10 11 12 13 14 15 16 17 18 1 Past 1* Dacrydium neusoriensis 8 9 10 11 12 13 14 15 16 17 18 1 Past Syrgium effuatu 6 7 8 9 10 11 12 13 14 15 16 17 18 Past Syrgium effuat 6 7 8 9 10 11 12 13 14 15 16 17 18 Past Syrgium effuat 6 7 8 9 10 11 12 13 14 15 16 17 18 Past Syrgium effuat 6 7 8 9 10 11 12 13 14 15 16 17<	EY	Acicia penninervis	æ	œ	9	10	II	11		13	13	4			9	9			-	_
Jybutt Eucalyptus longifolia 9 10 11 12 13 14 15 16 17 18 1 vai $[*]$ Dacrydium neusorientis 8 9 10 11 12 13 14 15 16 17 18 1 vai $[*]$ Syzygium effuarm 6 7 8 9 10 11 12 13 14 15 16 17 18 14 15 16 17 18 14 15 16 17 13 14 15 16 17 13 14 15 16 17 13 14 15 16 17 13 14 15 16 17 18 16 17 13 14 15 16 17 13 14 15 16 17 13 14 15 16 17 18 15 16 17 18 15 16 17 18 15 16 17 13 14 15 16		Acacia dealbata	œ	σ	10	9	11	12		en	4	Ś	9	9	~	80			2	1
Dacrydium neusoriensis 8 9 10 11 12 13 14 15 16 1 vasi 1* Syrygium effuatum var. nidulum 6 6 7 8 9 10 11 11 12 13 14 15 16 1 vasi 1* Syrygium effuatu 6 6 7 8 9 10 11 12 13 14 15 16 17 1 vasi 1* Syrygium effuatu 6 6 7 8 9 10 11 12 13 14 15 16 17 1 vasi 1* 8 9 10 11 12 13 14 15 16 17 18 vasi 1* 8 9 10 11 12 13 14 15 16 17 18 vasi 1* 8 9 10 11 12 13 14 15 16 17 17 va		Eucalyptus kongifolia	9	10	10	11	12	13		ŝ	S	v	2	00		0	20 2	21 2	22 23	3 24
vasi 1* and D. nidulum var. nidulum vasi 1* Syzygium effuaum vasi 1* Syzygium effuaum vasi 1* Syzygium effuaum vasi 1* Syzygium file vasi 1* Syzygium effuaum vasi 1* Syzygium file syn. Acicalyptus elliptica 7 8 9 10 11 12 13 14 15 16 17 1 vasi 1* Cleistocalyx elliptica 7 8 9 10 11 12 13 14 15 16 17 1 vasi 1* Syn. Acicalyptus elliptica 7 8 9 10 11 12 13 14 15 15 1 vasi 11* Syzygium brackentidgei 7 8 9 10 11 12 13 14 15 16		Dacrydium neusoriensis	80	6	6	10				en.	4	4	5	9	7 1	7 1	8 1	9 1	9 20	8
vasi 1* Syzygium effusum 6 7 8 9 10 11 12 13 14 14 vasi 1* syn. Eugenia effusa 6 7 8 9 10 11 12 13 14 15 16 17 13 14 15 16 17 13 14 15 16 17 13 14 15 16 17 13 14 15 16 17 13 14 15 16 17 13 vasi 11* Cleistocalyx ellipticus 7 8 9 10 11 12 13 14 15 16 17 13 vasi 11* Cleistocalyx ellipticus 7 8 9 10 11 12 13 14 15 16 17 12 vasi 11* Cleistocalyx longiforus 7 8 9 10 11 12 13 14 15 16 17		and D. nidulum var. nidulum											* .							
syn. Eugenia effusa $5yzygium nidie$ 6 7 8 9 10 11 12 13 14 15 16 17 1 vasi 11* Syzygium nidie 6 7 8 9 10 11 12 13 14 15 16 17 1 vasi 11* Cleistocalyx elliptica 7 8 9 10 11 12 13 14 15 16 17 1 vasi 11* 12 13 14 15 15 16 17 1 vasi 11* 12 13 14 15 16 17 1 vasi 11* 12 13 14 15 15 16 17 1 vasi 11* 12 13 14 15 16 17 1 vasi 11* 15 13 14 15 14 15 16 17 1 vasi 11* 11 12 13		Syzygium effu s um	9	9	٢	00	80	9	10			2	с С	-	4	5 1	6 1	6 1	7	7 18
vasi 1* Syzygium nidie 6 7 8 9 10 11 12 13 14 15 16 17 1 vasi 11* Cleistocalyx ellipticus 7 8 9 10 11 12 13 14 15 16 17 1 vasi 11* Cleistocalyx ellipticus 7 8 9 10 11 12 13 14 15 16 17 1 vasi 11* Cleistocalyx eugenioides 7 8 9 10 11 12 13 14 15 16 17 1 vasi 11* Cleistocalyx eugenioides 7 8 9 10 11 12 13 14 15 16 17 1 vasi 11* Syzygium brackenridgei 7 8 9 10 11 12 13 14 15 16 17 1 vasi 11* Syzygium brackenridgei 7 8 9 10 11 12 13 14 15 16 17 </th <td></td> <td>syn. Eugenia effusa</td> <td></td>		syn. Eugenia effusa																		
vasi II* Cleistocalyx ellipticus 7 8 9 10 11 12 13 14 15 15 16 17 1 vasi II* syn. Acicallyptus elliptica 7 8 9 10 11 12 13 14 15 16 17 1 vasi II* Cleistocalyx eugenioides 7 8 9 10 11 12 13 14 15 15 1 vasi II* Cleistocalyx longiflorus 6 7 8 9 10 11 12 13 14 15 15 1 vasi II* Syrygium brackenridgei 7 8 9 10 11 12 13 14 15 16 17 1 Asi II* Syrygium brackenridgei 7 8 9 10 11 12 13 14 15 16 17 1 Asi II* Syrygium frame 5 6 7 8 9 10 11 12 13 14 15 16<		Syzygium nidie	9	٢	00	9	10			2	m	4		6	1	80	-	9	2	
vasi II* syn. Accalyptus elliptica vasi II* Cleistocalyx eugenioides 7 8 9 10 11 12 13 14 15 16 16 vasi II* Cleistocalyx eugenioides 6 7 8 9 10 11 12 13 14 15 15 1 vasi II* Cleistocalyx longiflorus 6 7 8 9 10 11 12 13 14 15 15 16 1 vasi II* Syzygium brackenvidgei 7 8 9 10 11 12 13 14 15 16 1 vasi II* Syzygium curvistylum 6 7 8 9 10 11 12 13 14 15 16 1 17 1 vasi II* Syzygium fujense 5 6 7 8 9 10 11 12 13 14 1 14 1 14 16 16 16 <td></td> <td>Cleistocalyx ellipticus</td> <td>٢</td> <td>œ</td> <td>9</td> <td>10</td> <td>11</td> <td></td> <td></td> <td></td> <td>ŝ</td> <td>Ś</td> <td>S</td> <td>~</td> <td>00</td> <td>6</td> <td>20 2</td> <td></td> <td>22 23</td> <td>3 24</td>		Cleistocalyx ellipticus	٢	œ	9	10	11				ŝ	Ś	S	~	00	6	20 2		22 23	3 24
vasi II* Cleistocalyx eugenioides 7 8 9 10 11 12 13 14 15 16 16 1 vasi II* syn. Acicalyptus eugenioides 6 7 8 9 10 11 12 13 14 15 15 1 vasi II* Cleistocalyx longiflorus 6 7 8 9 10 11 12 13 14 15 15 1 vasi II* Syzygium brackemidgei 7 8 9 10 11 12 13 14 15 15 16 1 vasi II* Syzygium brackemidgei 7 8 9 10 11 12 13 14 15 16 1 vasi II* Syzygium fiquese 5 6 7 8 9 10 11 12 13 14 1 14 1 14 1 14 1 14 1 14 1 14 1 14 1 14 16 16 1 <t< th=""><td></td><td>syn. Acicalyptus elliptica</td><td></td><td></td><td></td><td></td><td></td><td></td><td></td><td></td><td></td><td></td><td></td><td></td><td></td><td></td><td></td><td></td><td></td><td></td></t<>		syn. Acicalyptus elliptica																		
vasi II* syn. Acicalyptus eugenioides vasi II* Cleistocalyx longiflorus 6 7 8 9 10 10 11 12 13 14 15 15 1 vasi syn. Acicalyptus longiflorus 6 7 8 9 10 11 12 13 14 15 15 1 vasi II* Syzygium brackenridgei 7 8 9 10 11 12 13 14 15 16 1 vasi II* Syzygium brackenridgei 7 8 9 10 11 12 13 14 15 16 1 vasi II* Syzygium fujense 5 6 7 8 9 10 11 12 13 14 15 16 1 14 15 16 16 16 1 14 15 16 16 16 1 14 15 16 16 16 16 16 16 16 16 16 1		Cleistocalyx eugenioides	٢	80	90	9	10			m	-	Ś	0	9	-	8 1	6	20 21	2	2 23
vasi II* Cleistocalyx longiflorus 6 7 8 9 10 11 12 13 14 15 15 1 vasi syn. Acicalyptus longiflora syn. Acicalyptus longiflora 7 8 9 10 11 12 13 14 15 17 1 vasi II* Syzygium brackenridgei 7 8 9 10 11 12 13 14 15 16 1 vasi II* Syzygium fuense 5 6 7 8 9 10 11 12 13 14 1 14 1 14 1 14 1 14 1 14 1 14 1 14 14 15 16 1 14 1 12 13 14 1 14 16 1 16 1 16 1 16 1 15 16 1 1 1 12 13 14 1 16 1 1 1 1 16 16		syn. Acicalyptus eugenioides																		
syn. Acicalyptus longiflora /asi II* Syzygium brackemidgei 7 8 9 10 11 12 13 14 15 16 17 1 /asi II* Syzygium brackemidgei 7 8 9 10 11 12 13 14 15 16 1 /asi II* Syzygium curvistylum 6 7 8 9 10 11 12 13 14 1 /asi II* Syzygium fijiense 5 6 7 8 9 10 11 12 13 14 1 Asi II* Eucalyptus cornuta 8 9 10 11 12 13 14 1 16 1		Cleistocalyx longiflorus	9	٢	œ	9	10	10		3	3	4	5	ŝ	6 1	1 1	8	9	0 20	21
/asi II* Syzygium brackenridgei 7 8 9 10 11 12 13 14 15 16 17 /asi II* Syzygium curvistylum 6 7 8 9 10 11 12 13 14 15 16 1 /asi II* Syzygium fujense 5 6 7 8 9 10 11 12 13 14 1 /asi II* Eucalyptus cornuta 8 9 10 11 12 13 14 1		syn. Acicalyptus longiflora																		
vasi II* Syzygium curvistylum 6 7 8 9 10 11 12 13 14 15 vasi II* Syzygium filiense 5 6 7 8 8 9 10 11 12 13 14 1 vasi II* Eucalyptus cornuta 8 9 10 11 12 13 14 1	• 11	Syzygium brackenridgei	٢	œ	σ	10		11	12	13	14		9	-	1 1	00				
Asi 1* Syzygium filiense 5 6 7 8 9 10 11 12 13 14 1 Eucalyptus cornuta 8 9 10 11 12 13 16 16 1	+11	Syzygium curvistylum	9	٢	œ	9		11	2	e	4	Ś	s	9	~	80				
Eucalyptus cornuta 8 9 10 10 11 12 12 13 14 15 16 16 1		Syzygium fijiense	Ś	9	~	œ		6	0	-		2	m	4	-	Ś		7 18		
		Eucalyptus cornuta	œ	9	10	10		12	3			Ś	ý	Ś	~	00				
10 11 12 13 14 15 16 17 18 19 20 2		Eucalyptus consideniana	6	10	11			14			-	80	6	0	0	-	22 2	23 2	4 25	26

* Data less reliable due to inadequate sampling.

Printed by CSIRO, Melbourne

74.239-10000